

Ivar Theorin

100% Design Development

Capstone Project
SUNY FIT
Exhibition & Experience Design
Dec 2023

Index

EX.0.00	General	EX.1.00	Executive Summary	EX.2.00	Schedules & Lists	EX.5.00	Exhibition Detailing
EX.0.01	Cover Page	EX.1.01	Brief	EX.2.01	Symbols List	EX.5.01	Floorplan
EX.0.02	Index	EX.1.02	Thesis Statement	EX.2.02	Graphic Specifications List	EX.5.02	Overall Dimensions
		EX.1.03	Exhibition Overview	EX.2.03 - 06	Graphic Schedule	EX.5.03	Overall Sections
		EX.1.04	Conceptual Approach	EX.2.07	Finish Specifications	EX.5.04	Axon View
		EX.1.05	Client	EX.2.08	AV Specifications	EX.5.05	Details Plan
		EX.1.06	Venue	EX.2.09 - 10	AV Schedule	EX.5.06	Companions Galleries
		EX.1.07	Audience			EX.5.07	Leave Your
		EX.1.08	Goals	EX.3.00	Specification Plans		Comment Station, Typical
		EX.1.09	Key Concepts	EX.3.01	Graphic Placement Plan	EX.5.08	Castle of the Wicked Witch
		EX.1.10	Concept Floorplan	EX.3.02	AV Plan	EX.5.09	Wicked Witch Water Cannons
		EX.1.11	Floorplan	EX.3.0	Floor Finish Plan		
		EX.1.12	Visitor Experience Map	EX.3.0	Power Plan	EX.6.00	Exhibition Models
		EX.1.13	Axon View			EX.6.01	Armory Model
		EX.1.14	Entrance Experience	EX.4.00	Graphic System	EX.6.02	Graphics Model
		EX.1.15	Book Rotunda Call to Adventure Cyclone Theater The Scarecrow The Tin Woodman The Cowardly Lion The Deep Woods Poppy Field, Overlook	EX.4.01	Inspiration	EX.6.03	Cyclone Theater Model
		EX.1.16		EX.4.02	Logo, Patterns & Shapes		•
		EX.1.17		EX.4.03	Typography & Colors		
		EX.1.18		EX.4.04	Graphic Look & Feel		
		EX.1.19		EX.4.05	Illsustrations & Backgrounds		
		EX.1.20		EX.4.06 – 9	Exhibition Intro		
		EX.1.21		EX.4.10 – 15	Dorothy's Welcome		
		EX.1.22		EX.4.16	Area Intro Panels, Typical		
		EX.1.23	Poppy Field Activities	EX.4.17 – 18	Inkjet Mural, Scary Forest		
		EX.1.24	The Oz Throne Room	EX.4.19	•		
		EX.1.25	The Scary Forest		Inkjet Mural, Friendly Forest		
		EX.1.26	The Wicked Witch of the West	EX.4.20	RFID Bracelet		
		EX.1.27	Flying Monkey Zip-Line	EX.4.21	Activitries Markers		
		EX.1.28	The Friendly Forest	EX.4.22	Leave Your Comments, User Interface		
		EX.1.29	Leaving OZ	EX.4.23	Wayfinding, YBR		
		EX.1.30	No Place Like Home	EX.4.24	Exterior Banners		
		EX.1.31	Post Visit Website	EX.4.25	Promotion		



Ivar Theorin

Thesis Capstone 2023
Fashion Institute of Technology
Exhibition and Experience Design

Project Name

The Wonderful Visit to Oz



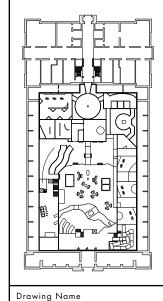




Disclaimer

These drawings are for Design Intent purposes only. Contractors are responsible for construction documentation and must verify dimensions in the field. All construction drawings must be approved by designer prior to beginning fabrication.

Key Plan



Index

Graphic Type NA

Graphic #

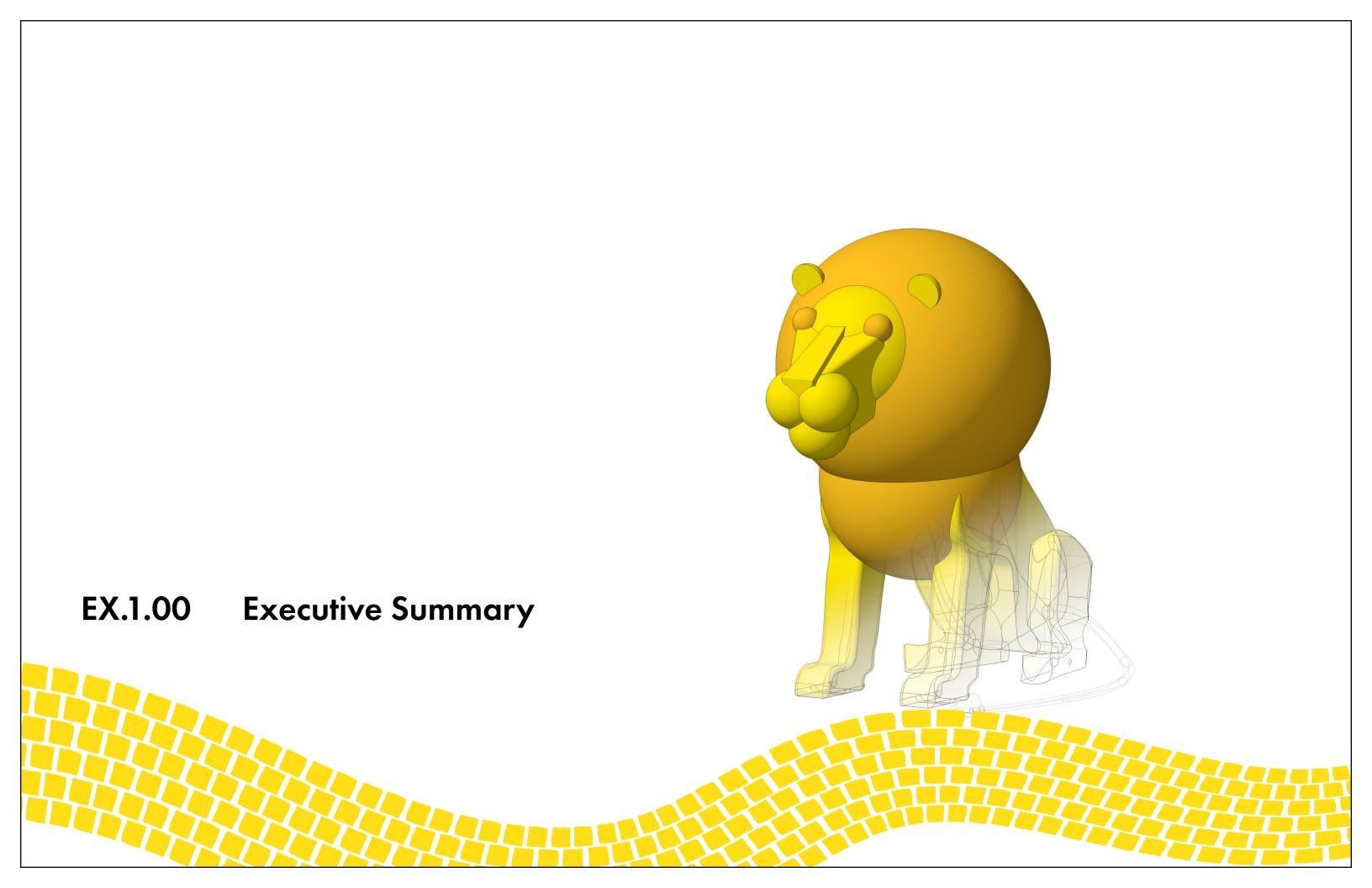
NA

Scale As Noted

12/06/23

Drawing #

EX.0.02



Brief



The Wonderful Wizard of Oz at 125

2025 marks the 125th anniversary of the publication of "The Wonderful Wizard of Oz." The New York Public Library will celebrate the jubilee with a year of cultural programming at their official branches as well as at collaborating venues. Starting off these events will be an immersive experiential exhibition to take place at the Park Avenue Armory, a space uniquely suited to convey the magical whimsy and grandeur of Dorothy's quest.

With the stated mission of NYPL to promote lifelong learning, this exhibition will be geared toward a multigenerational audience. Focusing on the original text of the book, the exhibition will display the continued relevance of this cultural touchstone, a seminal work in the canon of children's literature beloved by many past generations and waiting to be discovered by many more to come.

Emphasis will be put on presenting the book in a contemporary light, and to let visitors meet the work as if for the first time regardless of prior knowledge of its legacy. In an increasingly digital world institutions such as NYPL will have to reach outside of their traditional modus operandi to stay current and relevant while maintaining the core values of their mission. This exhibition will promote the library while breaking new ground through immersive literary interpretation



Ivar Theorin

Thesis Capstone 2023
Fashion Institute of Technology
Exhibition and Experience Desig

Project Name

The Wonderful Visit to Oz

Client



Venue

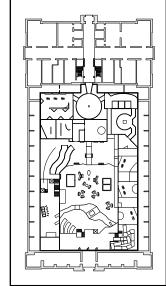




Disclaimer

These drawings are for Design Intent purposes only. Contractors are responsible for construction documentation and must verify dimensions in the field. All constructio drawings must be approved by designer prior to beginning fabrication.

Key Plar



Drawing Nam

Thesis Stament

Graphic Type

NA

NA

Scale

As Noted 12/06/23

Drawing #

Thesis Statement

In nature we get a sense of awe from the view of an expansive vista as well as when we lean in to look at the iridescence of the shell of a beetle.

In the built environment on the other hand, we expect everything to be at a human scale and anything that deviates from this norm is likely to cause a disruption.

In the field of exhibitions, we have the opportunity to elicit the sense of awe by implementing elements of Biophilic Design and having deliberate changes of scale of specific exhibit elements.

These interventions will help visitors have a sustained engagement throughout the exhibition resulting in a memorable experience.



Ivar Theorin

Thesis Capstone 2023 Exhibition and Experience Design

Project Name

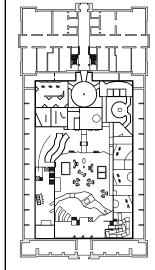
The Wonderful Visit to Oz







drawings must be approved by designe




Thesis Stament

Graphic Type

12/06/23 As Noted

Drawing #



Exhibition Overview

Theme

The Hero's Journey

As humans have an innate need for stories, it is how we make sense of the world. One of the fundamental types of story is the heroes journey, where to solve a problem the hero sets out on an adventure and after facing difficult challenges return with a new perspective from the quest. It is a timeless framework that can be applied to any place or culture, pointing out our common ground:

> We all encounter challenges that we need to face

Topic

The Wonderful Wizard of Oz

Interpreting Dorothy's quest to return home to Kansas as a Hero's Journey will clarify the enduring appeal of the story while decoding the steps of the archetypal story structure.

The grand visual elements such as the yellow brick road and the Emerald City will pair well with the ideas of biophilic design and scale.







Ivar Theorin

Thesis Capstone 2023 Fashion Institute of Technology Exhibition and Experience Design

Project Name

The Wonderful Visit to Oz



New York Public Library

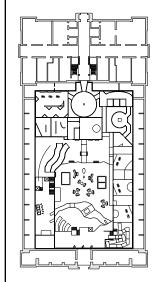




Disclaimer

These drawings are for Design Intent purposes only. Contractors are responsible for construction documentation and must verify dimensions in the field. All construction drawings must be approved by designer prior to beginning fabrication.

Key Plan



Drawing Name

Exhibition Overview

Graphic Type NA

Graphic # NA

12/06/23 As Noted

Drawing #



Conceptual Approach

We are all heroes on our own journey But no one can do it alone

The Wonderful Visit to Oz will give visitors the opportunity to experience the classic literary adventure "The Wonderful Wizard of Oz" first hand. They will explore the narrative through immersive environments, games and challenges that require collaboration.



Ivar Theorin

Thesis Capstone 2023 Exhibition and Experience Design

Project Name

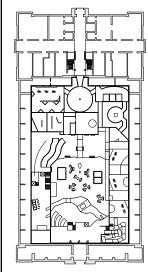
The Wonderful Visit to Oz







purposes only. Contractors are responsible for construction documentation and must drawings must be approved by designer




Drawing Name

Conceptual Approach

Graphic Type

As Noted

12/06/23



Client



The Wonderful Wizard of Oz was written in 1900 five years after the New York Public Library opened. By going back to the original text of the book and connecting it to the story structure of the hero's journey, this exhibition will celebrate how stories and storytelling is the bond that ties people and communities together.

A library is the natural home for books and stories but stories are found and created everywhere which is why this exhibition is connecting the New York Public Library with the Park Avenue Armory to re-frame the familiar story of Dorothy's quest.



Intergenerational engagement

Overview

Founded in 1895, NYPL is the nation's largest public library system, featuring 92 locations across the Bronx, Manhattan, and Staten Island.

Mission

The mission of The New York
Public Library is to inspire
lifelong learning, advance
knowledge, and strengthen our
communities.



Exterior view from the Fifth Avenue main branch of NYPL



A world of stories



Oz books



Ivar Theorin

Thesis Capstone 2023
Fashion Institute of Technology
Exhibition and Experience Design

Project Name

The Wonderful Visit to Oz

lient



Venue

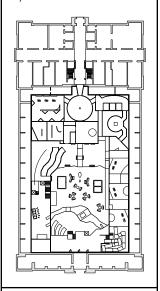




isclaimer

These drawings are for Design Intent purposes only. Contractors are responsible for construction documentation and must verify dimensions in the field. All construction drawings must be approved by designer prior to beginning fabrication.

Kev Plan



Drawing Name

Venue

Graphic Type

NA

NA

Graphic #

Scale
As Noted

12/06/23

Drawing #

Venue

PARK AVENUE ARMORY

Location 643 Park Ave Between 66th & 67th Street

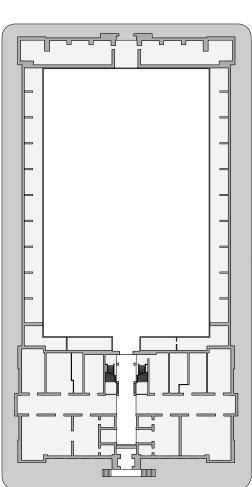
Overview

The Wade Thompson Drill Hall offers a unique exhibition venue in a historic building originally built for the 7th Regiment Militia in 1880.

Mission


Park Avenue Armory is dedicated to supporting unconventional works in the visual and performing arts that need non-traditional spaces for their full realization, enabling artists to create, students to experience, and audiences to consume epic and adventurous presentations that cannot be mounted elsewhere in New York City.

A facade that looks like a fairytale castle and the 55 000 Sq Ft Wade Thompson Drill Hall makes the Park Avenue Armory an ideal venue for this installation. The expanse of the drill hall will allow a full exploration of awe through nature inspired interventions such as manipulations of size and scale.



Site Plan





Wade Thompson Drill Hall



Park Avenue exterior



Ivar Theorin

Thesis Capstone 2023

Fashion Institute of Technology Exhibition and Experience Design

Project Name

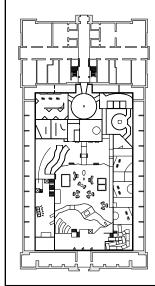
The Wonderful Visit to Oz







for construction documentation and must verify dimensions in the field. All construction drawings must be approved by designer prior to beginning fabrication.



Drawing Name

Venue

NA

Graphic Type

Graphic # NA

Scale As Noted

12/06/23

Drawing #

Audience





Grandparents & Grandchildren

The exhibition will strive to create a multi-generational experience combining the excitement of the new with the nostalgia of recognition.

The exhibition should be engaging for someone who has never heard of the story while also offering a new perspective for visitors who are familiar with the book/movie/cultural legacy.



Secondary

School Groups

In keeping with the mission of the New York Public Library, an important aspect of the exhibition will be to encourage learning for young people.

The power of the human imagination expressed through the written word will be celebrated in the fact that a small book published over a hundred years ago has had such a lasting legacy.



Tertiary

General Public

The exhibition will be open and accessible for all.

The location of the venue offers good opportunities for visits by tourists and locals alike.



Ivar Theorin

Thesis Capstone 2023 Fashion Institute of Technology Exhibition and Experience Design

Project Name

The Wonderful Visit to Oz

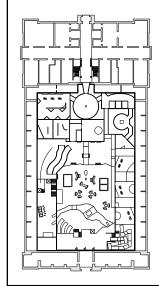


PARK AVENUE ARMORY



These drawings are for Design Intent purposes only. Contractors are responsible for construction documentation and must verify dimensions in the field. All construction drawings must be approved by designer prior to beginning fabrication.

Key Plan



Drawing Name

Audience

Graphic Type

NA

Graphic #

NA

Scale As Noted

12/06/23

Drawing #

Goals

Project Goals

This exhibition will inspire learning regardless of age and by fostering intergenerational relationships strengthen our communities.

Further cementing NYPL as an institution with a rich history that stays current and is looking to the future.

Education Goal

Visitors will learn about the significance of stories through the example of the Wonderful Wizard of Oz, as well as the importance of friendship and collaboration.

Experience Goal

The experience will give visitors a sense of having been on an quest and feel their confidence strengthened to take on lives challenges as adventures that lies ahead.



Ivar Theorin

Thesis Capstone 2023
Fashion Institute of Technology
Exhibition and Experience Design

Project Name

The Wonderful Visit to Oz

Client



Venue

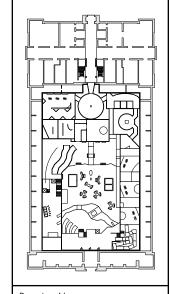




Disclaimer

These drawings are for Design Intent purposes only. Contractors are responsible for construction documentation and must verify dimensions in the field. All construction drawings must be approved by designer prior to beginning fabrication.

Key Plan



Drawing Nam

Goals

Graphic Type

NA

Graphic

NA

As Noted 12/06/23

Drawing #

No One Can Do It Alone **Key Concepts** - We All Face Challenges - Heroes in Our Own Lives - We Need to Accept Help - Help Comes in Many Shapes Into the Unknown Call to Adventure - Overcoming Resistance - Setting Up the Problem - Leap of Faith - Resistance to the Call - Crossing the Threshold - Being Swept Away The Quest No Place Like Home - Who Can Help? - Perils on Return Journey - How to Get There? - All is Lost - Companions Along the Way - Dangers Faced in Passing - Meet a Powerful Being - Return with a New Perspective - Receive the Quest - "Slay the Dragon" Face the Fear - Collect the Prize - No Way But Through - Quest Gets Easy Once Fear is Overcome - A New Confidence



Ivar Theorin

Thesis Capstone 2023

Fashion Institute of Technology Exhibition and Experience Design

Project Name


The Wonderful Visit to Oz





These drawings are for Design Intent purposes only. Contractors are responsible for construction documentation and must verify dimensions in the field. All construction drawings must be approved by designer prior to beginning fabrication.

Key Plan



Drawing Name

Key Concepts

Graphic Type

NA

Graphic #

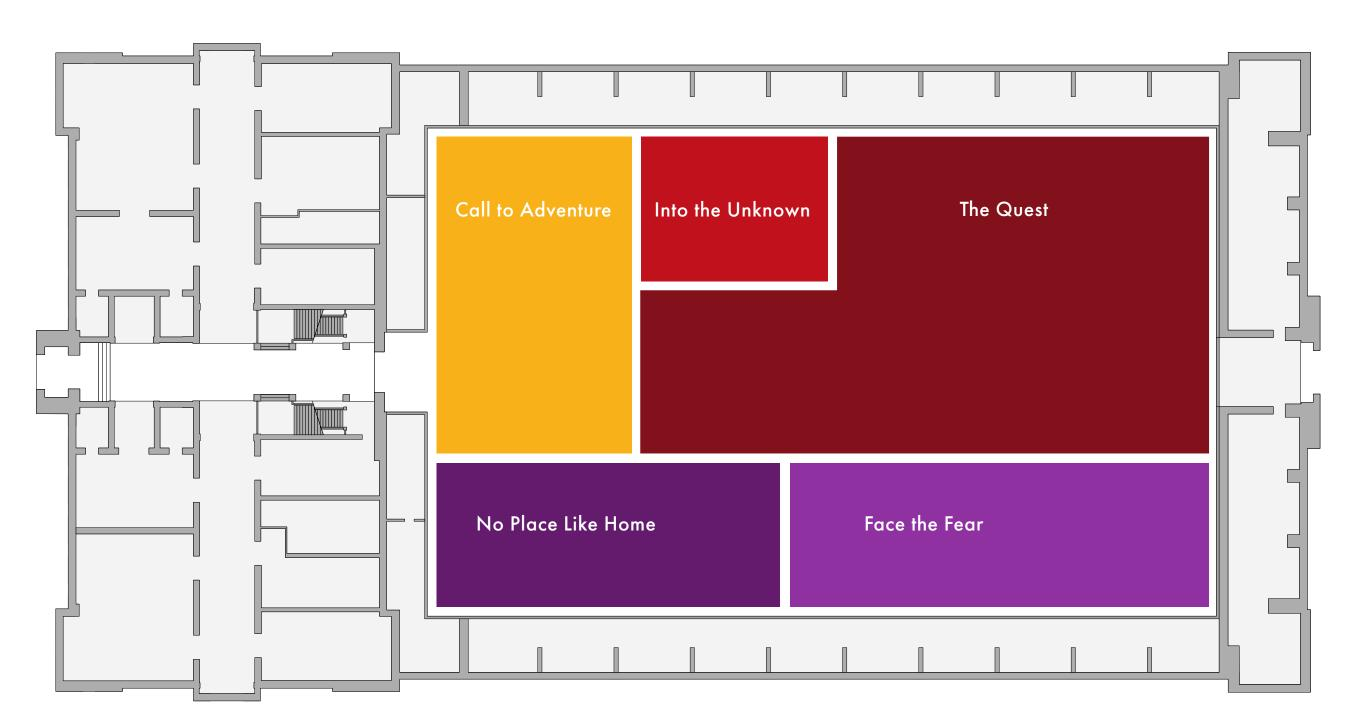
NA

Scale As Noted

12/06/23

Drawing #

Concept Floorplan





Ivar Theorin

Thesis Capstone 2023
Fashion Institute of Technology
Exhibition and Experience Design

Project Name

The Wonderful Visit to Oz



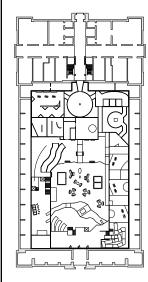




Disclaimer

These drawings are for Design Intent purposes only. Contractors are responsible for construction documentation and must verify dimensions in the field. All construction drawings must be approved by designer prior to beginning fabrication.

Key Plan



Drawing Name

Concept Floorplan

Graphic Type

NA

Graphic #

NA

Scale NTS

12/06/23

Drawing #

Floorplan

Section 1

- 0. Gift Shop
- 1. Tickets & Check In
- 2. Intro Book Rotunda
- 3. Call to Adventure
- 4. Cyclone Theater

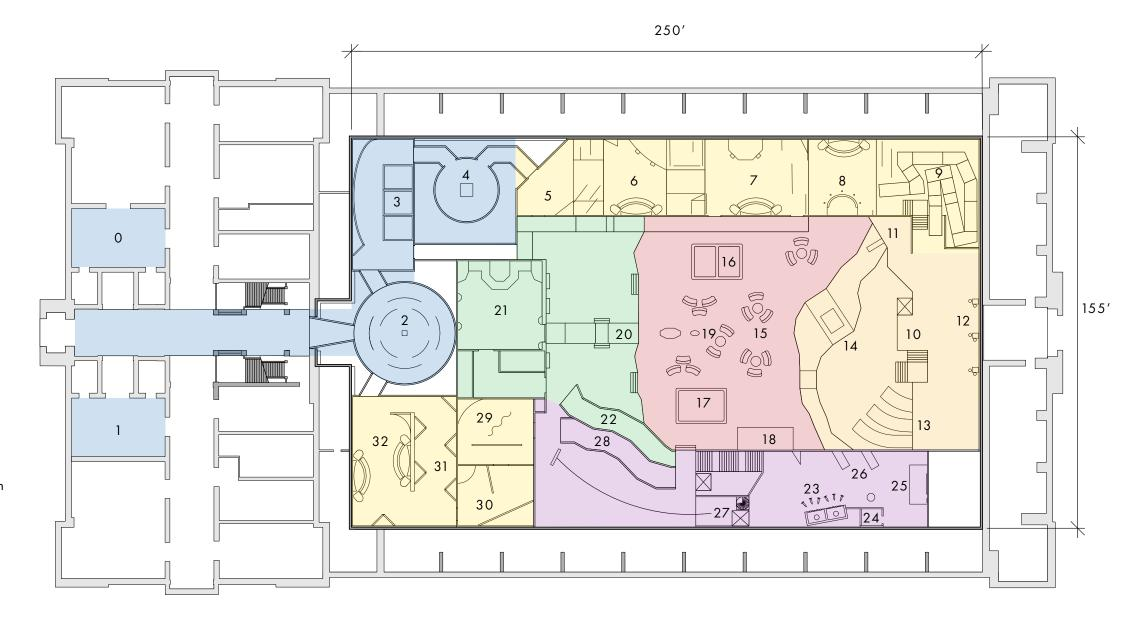
Section 2

- 5. The Good Witch of the North
- 6. The Scarecrow
- 7. The Tin Woodman
- 8. The Cowardly Lion
- 9. Deep Woods

Section 3

- 10. Overlook
- 11. Stork Rescue
- 12. Face Painting
- 13. Kalidah Slides

14. River Crossing



Section 4

- 15. Poppy Field Rest Area
- 16. Trampolines
- 17. Foam Pit
- 18. Climbing Wall
- 19. Field Mouse Game & Diorama

Section 5

- 20. Emerald City Approach
- 21. The Oz Throne Room
- 22. The Scary forest

Section 6

- 23. Wicked Witch Water Cannon
- 24. Lion Cage
- 25. Tin Woodman Rescue
- 26. Scarecrow Stuffing
- 27. Flying Monkey Zip-Line
- 28. The Friendly Forest

Section 7

- 29. Oz Reveal
- 30. All is Lost
- 31. Legacy Gallery
- 32. No Place Like Home



Ivar Theorin

Thesis Capstone 2023

Fashion Institute of Technology Exhibition and Experience Design

Project Name

The Wonderful Visit to Oz

Client



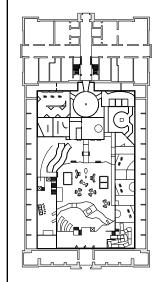
Venue





These drawings are for Design Intent purposes only. Contractors are responsible for construction documentation and must verify dimensions in the field. All construction drawings must be approved by designer prior to beginning fabrication.

Key Plan



Drawing Name

Floorplan

NA

Graphic Type

Graphic #

NA

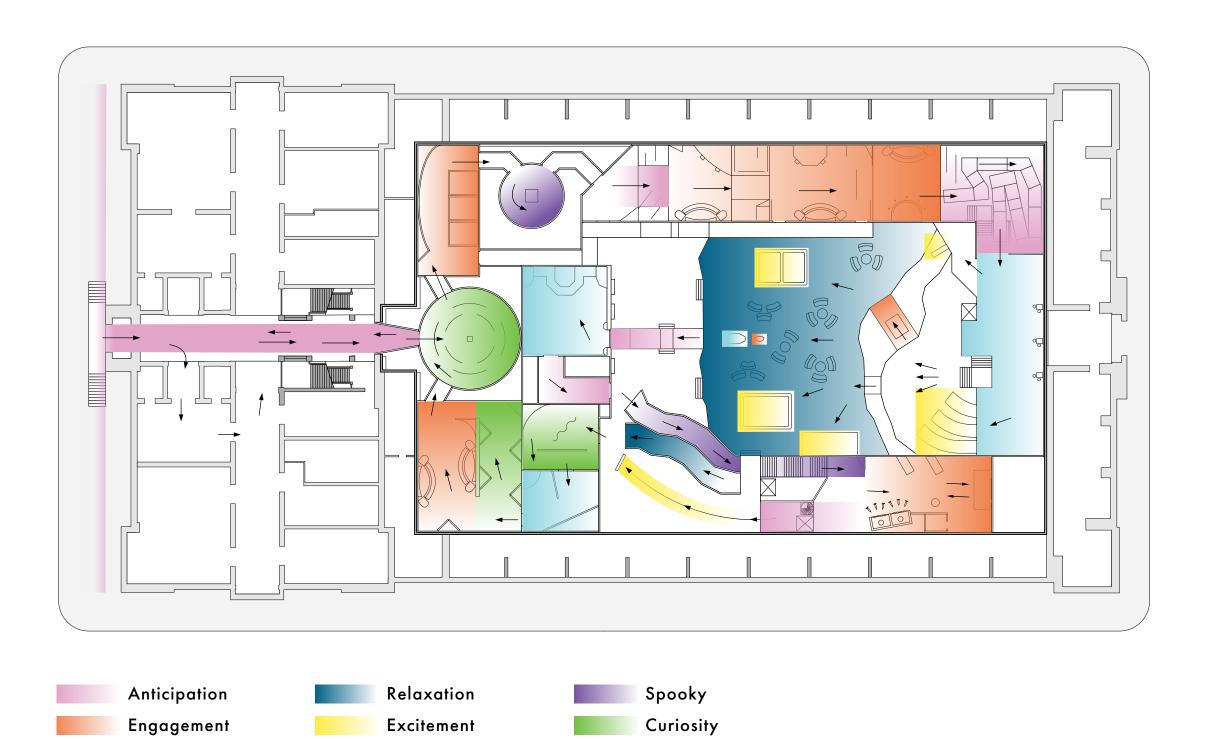
Scale NTS

12/06/23

Drawing #

Visitor Experience Map

Awe





Ivar Theorin

Thesis Capstone 2023
Fashion Institute of Technology
Exhibition and Experience Design

Project Name

The Wonderful Visit to Oz



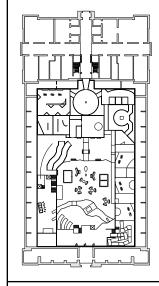




Disclaimer

These drawings are for Design Intent purposes only. Contractors are responsible for construction documentation and must verify dimensions in the field. All construction drawings must be approved by designer prior to beginning fabrication.

Key Plan



Drawing Name

TVisitor Experience Map

Graphic Type

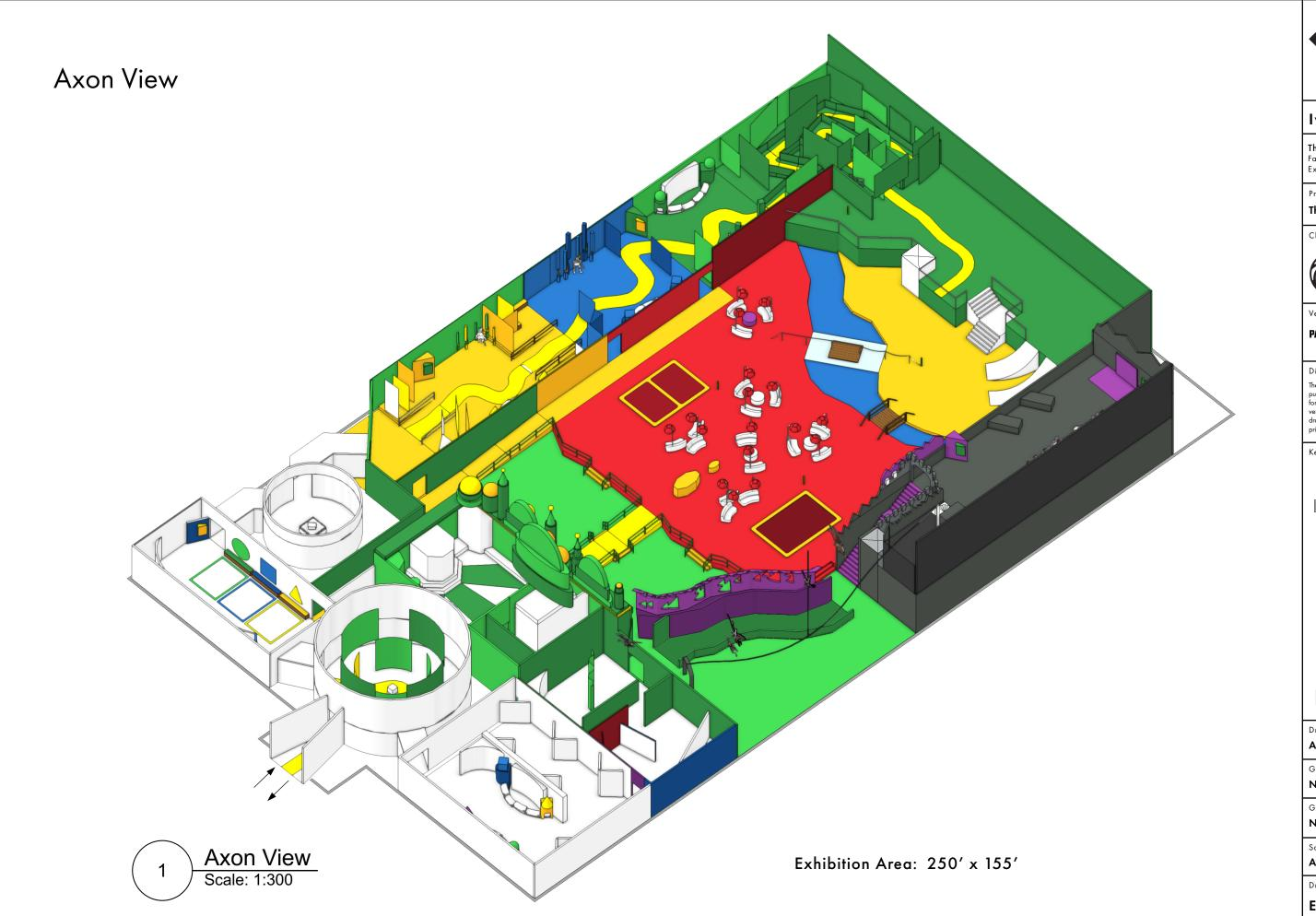
NA

Graphic #

NA

Scale 12/06/23 NTS

Drawing #





Ivar Theorin

Thesis Capstone 2023
Fashion Institute of Technology
Exhibition and Experience Design

Project Name

The Wonderful Visit to Oz



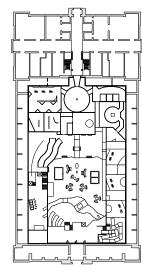




Disclaimer

These drawings are for Design Intent purposes only. Contractors are responsible for construction documentation and must verify dimensions in the field. All construction drawings must be approved by designer prior to beginning fabrication.

Key Plan



Drawing Name

Axon View

Graphic Type

NA

Graphic #

NA

Scale As Noted

12/06/23

Drawing #

Entrance Experience



Entrance banner

Overview

Entrance banners and yellow brick road pattern lead visitors to the check-in area where they receive their RFID bracelets.



Exterior approach



Entrance approach

Activities

Check in and get RFID bracelet.



The RFID bracelet lets visitors activate the interactives throughout the experience.

At several instances they will be asked to reflect on the meaning of what they have just encountered.
Their responses will be logged and car

Their responses will be logged and can be accessed via a post-visit website for further contemplation.



Tyvek bracelet with embedded RFID chip

Outcomes

Building anticipation and excitement for the experience ahead.



Ivar Theorin

Thesis Capstone 2023
Fashion Institute of Technology
Exhibition and Experience Design

Project Name

The Wonderful Visit to Oz

New York Public **Library**

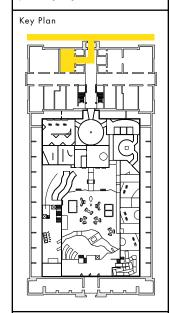
Venue





Disclaimer

These drawings are for Design Intent purposes only. Contractors are responsible for construction documentation and must verify dimensions in the field. All construction drawings must be approved by designer prior to beginning fabrication.



Drawing Name

Entrance Experience

Graphic Type

NA


Graphic # **NA**

Scale **As Noted**

nted 12/06/23

Drawing #

Book Rotunda



First edition of the book "The Wonderful Wizard of Oz" on display

Overview

The yellow brick road floor graphic leads into a large circular room displaying a single book in the center. Hanging banners focus the space on the central display.

Activities

Follow the yellow brick road. Take in the meaning of the book.

Outcomes

Recognizing the significance of the book and how something seemingly small can have a lasting legacy.



Ivar Theorin

Thesis Capstone 2023
Fashion Institute of Technology
Exhibition and Experience Design

Project Name

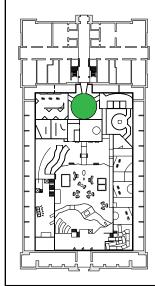
The Wonderful Visit to Oz







These drawings are for Design Intent purposes only. Contractors are responsible for construction documentation and must verify dimensions in the field. All construction drawings must be approved by designer prior to beginning fabrication.



Drawing Name

Book Rotunda

Graphic Type NA

Graphic #

NA

Scale As Noted

12/06/23

Drawing #

Call to Adventure



Gallery overview

Overview

A long mural on the left outlines a hero's journey. Facilitators lead team building exercises on the right.

Activities

Compare "The Wonderful Wizard of OZ" to the hero's journey outline. Participate in team building exercises.



Facilitator lead team building exercises



Dorothy welcomes visitors to go on their own adventure The image of Toto tells visitors where to scan their RFIDs

Outcomes

Learn about the hero's journey story structure. Get into a collaborative mindset.



Ivar Theorin

Thesis Capstone 2023
Fashion Institute of Technology
Exhibition and Experience Design

Project Name

The Wonderful Visit to Oz

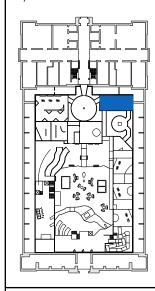


PARK AVENUE ARMORY



purposes only. Contractors are responsible for construction documentation and must verify dimensions in the field. All construction drawings must be approved by designer prior to beginning fabrication.

Key Plan



Drawing Name

Call to Adventure

Graphic Type NA

Graphic # NA

Scale

12/06/23 As Noted

Drawing #

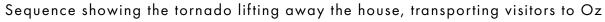
Cyclone Theater











Overview

A circular room with a house model in the middle showing a back-projected video of the tornado rolling in. At the crescendo the model is lifted out of the room.

Activities

Being immersed in the tornado.

Outcomes

Feeling transported to another world.



Ivar Theorin

Thesis Capstone 2023
Fashion Institute of Technology
Exhibition and Experience Design

Project Name

The Wonderful Visit to Oz

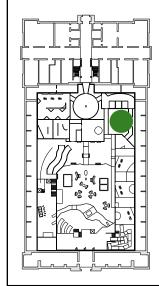






Disclaimer

These drawings are for Design Intent purposes only. Contractors are responsible for construction documentation and must verify dimensions in the field. All construction drawings must be approved by designer prior to beginning fabrication.



Drawing Name Cyclone Theater

Graphic Type NA

Graphic #

NA

Scale As Noted

12/06/23

Drawing #

The Scarecrow



The first companion visitors meet is the Scarecrow

Overview

Visitors walk up a ramp and encounter a blank scarecrow on a platform. They can use touchscreens to color him in. To the left is a reflection station where visitors can record their reflections.

Activities


Color in the scarecrow. Reflect and leave comments.



Reflection station



Scan bracelet to start



User interface for reflection stations

Project Name The Wonderful Visit to Oz

Ivar Theorin

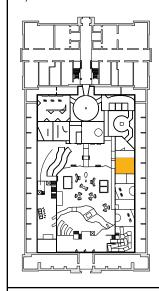
Thesis Capstone 2023 Fashion Institute of Technology Exhibition and Experience Design

> New York Public Library





purposes only. Contractors are responsible for construction documentation and must verify dimensions in the field. All construction drawings must be approved by designer prior to beginning fabrication.



Drawing Name

The Scarecrow

Graphic Type NA

Graphic #

NA

Scale 12/06/23 As Noted


Drawing #

EX.1.18

Outcomes

Contemplating what it means to be a hero and gaining sympathy for the scarecrow.

The Tin Woodman




Tin Woodman oil-can interactive

Overview


A Mime performer in a Tin Woodman costume stands on a platform. Visitors can activate the Tin Woodman by oiling his joints.

Activities

Oil the Tin Woodman's joints and the actor will begin to move.



Tin Woodman area overview



Directive graphic

Outcomes

Narrative without words. Contemplation of the meaning behind the Tin Woodman character.



Ivar Theorin

Thesis Capstone 2023
Fashion Institute of Technology

Exhibition and Experience Design

Project Name

The Wonderful Visit to Oz



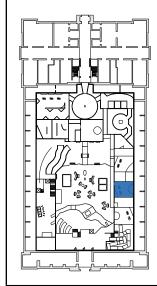




Disclaimer

These drawings are for Design Intent purposes only. Contractors are responsible for construction documentation and must verify dimensions in the field. All construction drawings must be approved by designer prior to beginning fabrication.

Key Plan



Drawing Name

The Tin Woodman

Graphic Type

NA

Graphic #

NA

Scale 12/06/23 As Noted

Drawing #

The Cowardly Lion




Lion area overview



Directive graphic

Overview

An inflatable lion sits on a platform. Use hand or foot operated pumps to inflate him.



Use a hand or foot operated pump to boost the lion's courage

Activities

Boost the courage of the Cowardly Lion by pumping him full of air.

Outcomes

We all need a helping hand sometimes. Contemplate the meaning of courage.



Ivar Theorin

Thesis Capstone 2023 Fashion Institute of Technology Exhibition and Experience Design

Project Name

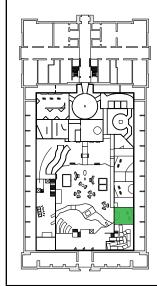
The Wonderful Visit to Oz



PARK AVENUE ARMORY



These drawings are for Design Intent purposes only. Contractors are responsible for construction documentation and must verify dimensions in the field. All construction drawings must be approved by designer prior to beginning fabrication.



The Cowardly Lion

Graphic Type NA

NA

Scale

12/06/23 As Noted

Drawing #

The Deep Woods Passage



Scrim patterns

Overview

The yellow brick road leads up a long winding ramp with scrim closing in the space as visitors move up the ramp.

Activities

Walk up the ramp.

Outcomes

Building up anticipation for what is coming next.



Ivar Theorin

Thesis Capstone 2023
Fashion Institute of Technology
Exhibition and Experience Design

Project Name

The Wonderful Visit to Oz



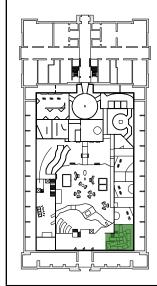




Disclaimer

These drawings are for Design Intent purposes only. Contractors are responsible for construction documentation and must verify dimensions in the field. All construction drawings must be approved by designer prior to beginning fabrication.

Key Plan



The Deep Forest Passage

Graphic Type NA

NA

Scale 12/06/23 As Noted

Drawing #

Poppy Field, Overlook



Vista across the Poppy Field to the Emerald City in the far distance

Overview

From the Overlook there is a vista across the Poppy Field. To proceed visitors have to cross the river on the raft or choose the bridge.

Activities

Collaborate to cross on the raft. Relax on the poppy field furniture. Climb the climbing wall. Jump on trampolines. Experience the foam pit.

Outcomes

Recharging through high energy fun or quiet relaxation.



Ivar Theorin

Thesis Capstone 2023
Fashion Institute of Technology
Exhibition and Experience Design

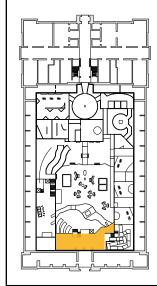
Project Name

The Wonderful Visit to Oz





These drawings are for Design Intent purposes only. Contractors are responsible for construction documentation and must verify dimensions in the field. All construction drawings must be approved by designer prior to beginning fabrication.



Poppy Field, Overlook

Graphic Type

NA


NA

As Noted

12/06/23

Drawing #

Poppy Field, Activities



Raft collaboration challenge

Overview


The Poppy field breaks up the sequencial experience from the previous section and visitors can choose their own path and their own time line.

Activities

Meander freely and choose the activities that best suits the mood of the moment.



Poppy Field relaxation area



Emerald City exterior

Outcomes

Agency through choice. Invigorated for the next step of the journey.



Ivar Theorin

Thesis Capstone 2023
Fashion Institute of Technology
Exhibition and Experience Design

Project Name

The Wonderful Visit to Oz

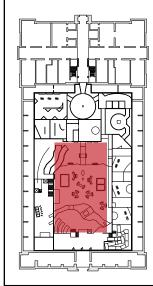




Disclaimer

These drawings are for Design Intent purposes only. Contractors are responsible for construction documentation and must verify dimensions in the field. All construction drawings must be approved by designer prior to beginning fabrication.

Key Plan



Drawing Name

Poppy Field Activities

Graphic Type

NA

Graphic #

NA

Scale 12/06/23 As Noted

Drawing #

The Oz Throne Room



Immersive projection of the encounter with OZ

Overview

Immersive projection experience where Oz appears in different forms on all walls.

Activities

Take in immersive projection experience.

Outcomes

Receive the next step of the quest.



Ivar Theorin

Thesis Capstone 2023
Fashion Institute of Technology
Exhibition and Experience Design

Project Name

The Wonderful Visit to Oz



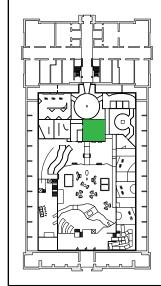




Disclaimer

These drawings are for Design Intent purposes only. Contractors are responsible for construction documentation and must verify dimensions in the field. All construction drawings must be approved by designer prior to beginning fabrication.

Key Plan



Drawing Name

The Oz Throne Room

Graphic Type

NA

Graphic #

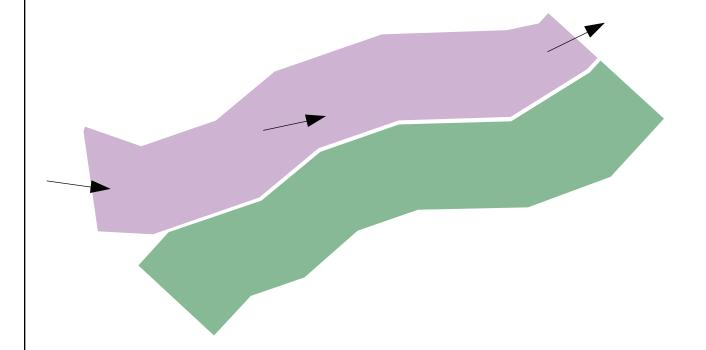
NA

Scale As Noted

12/06/23

Drawing #

The Scary Forest







Scary forest mural graphic

Overview

The path from the Emerald City to Castle of the Wicked Witch goes through the scary forest. Visitors will go through a vaulting passage with immersive graphics.

Activities

Take in immersive experience.

Outcomes

Building anticipation for what lies ahead.



Ivar Theorin

Thesis Capstone 2023
Fashion Institute of Technology
Exhibition and Experience Design

Project Name

The Wonderful Visit to Oz

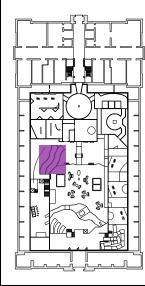


PARK AVENUE ARMORY



Disclaimer

These drawings are for Design Intent purposes only. Contractors are responsible for construction documentation and must verify dimensions in the field. All construction drawings must be approved by designer prior to beginning fabrication.



Drawing Name

The The Scary Forest

Graphic Type

В2

Graphic #


12A.01.GR01

Scale As Noted

12/06/23

Drawing #

The Wicked Witch of the West



The Castle of the Wicked Witch of the West

Overview

A tall staircase leads to the Castle of the Wicked Witch of the West. Here visitors will defeat the witch and free their friends who have been taken captive.

Activities

Wicked witch water cannon challenge. Free the Lion from a cage, reassemble the broken Tin Woodman and re-stuff the Scarecrow.

Outcomes

Completion of the quest. Adventure and collaboration.



Ivar Theorin

Thesis Capstone 2023
Fashion Institute of Technology

Exhibition and Experience Design

Project Name

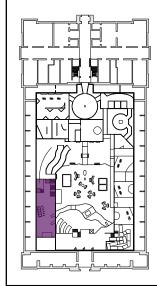
The Wonderful Visit to Oz





Disclaimer

These drawings are for Design Intent purposes only. Contractors are responsible for construction documentation and must verify dimensions in the field. All construction drawings must be approved by designer prior to beginning fabrication.



Drawing Name

Castle of the W. Witch

Graphic Type

A1, C1, C3, E1

Graphic #

13.017.GR1-6

12/06/23 As Noted

Drawing #

Flying Monkey Zip-Line



Zip-line launch point overlooking the Emerald City

Overview

On the return to the Emerald City form the Castle of the Wicked Witch, visitors can take the Flying Monkey Zip-Line.

Activities

Soar through the air with the flying monkeys.

Outcomes

Have an exhilarating experience.



Ivar Theorin

Thesis Capstone 2023
Fashion Institute of Technology
Exhibition and Experience Design

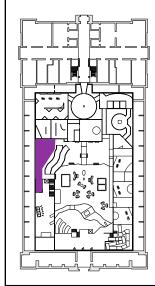
Project Name

The Wonderful Visit to Oz





These drawings are for Design Intent purposes only. Contractors are responsible for construction documentation and must verify dimensions in the field. All construction drawings must be approved by designer prior to beginning fabrication.



Drawing Name

Flying Monkey Zip-Line

Graphic Type

E1

Graphic #

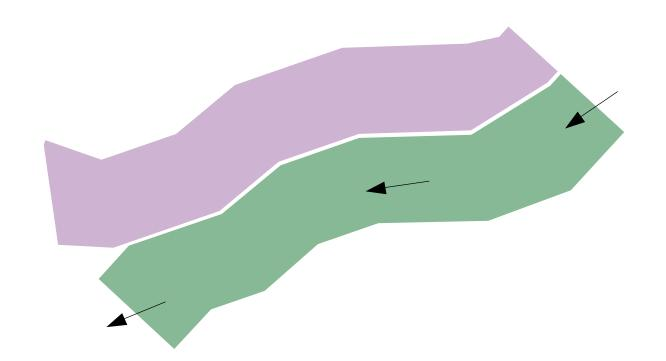
14A.01.GR01-05

As Noted

12/06/23


Drawing #

The Friendly Forest





Graphic development model



Friendly forest mural graphic

Overview

As an alternative to the zip-line, visitors can walk back down the stairs and experience a changed forest on the way back to the Emerald City.

Activities

Take in immersive experience. See people on the zip-line above.

Outcomes

Thinking of shifting perspectives.



Ivar Theorin

Thesis Capstone 2023
Fashion Institute of Technology
Exhibition and Experience Design

Project Name

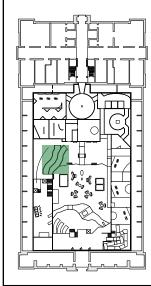
The Wonderful Visit to Oz



PARK AVENUE ARMORY



These drawings are for Design Intent purposes only. Contractors are responsible for construction documentation and must verify dimensions in the field. All construction drawings must be approved by designer prior to beginning fabrication.



Drawing Name

The Friendly Forest

Graphic Type В2

Graphic # 12A.03.GR01

Scale As Noted

12/06/23

Drawing #

Leaving Oz



Oz reveal curtain



All is Lost, balloon projection

Overview

Visitors get to peek behind the curtain to reveal OZ as a fraud and then see the balloon escape. Finally they receive advice from the Good Witch of the South.

Activities

Peek behind the curtain. Try to catch up to the balloon.

Outcomes

Trust that even when all seems lost there will be a way forward.



Ivar Theorin

Thesis Capstone 2023
Fashion Institute of Technology
Exhibition and Experience Design

Project Name

The Wonderful Visit to Oz

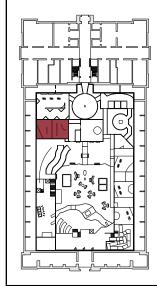




Disclaimer

These drawings are for Design Intent purposes only. Contractors are responsible for construction documentation and must verify dimensions in the field. All construction drawings must be approved by designer prior to beginning fabrication.

Key Plan



Drawing Name

Leaving Oz

Graphic Type

NA Graphic #

NA

Scale

12/06/23 As Noted

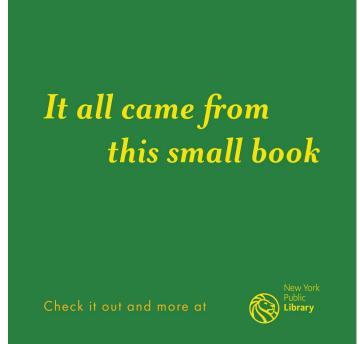
Drawing #




Final advice from the Good Witch of the South

No Place Like Home





Parting message from the client



Coming full circle, exiting through the Book Rotunda

Overview

Visitors can sum up their experiences at the reflection area before exiting the way they came in through the book rotunda.

Activities

Reflect and express thoughts about the experience

Outcomes

Insights as to what it means to be a hero. Interest in reading the book. Thoughts about the impact of stories.



Ivar Theorin

Thesis Capstone 2023 Fashion Institute of Technology Exhibition and Experience Design

Project Name

The Wonderful Visit to Oz

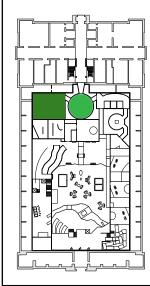






These drawings are for Design Intent purposes only. Contractors are responsible for construction documentation and must verify dimensions in the field. All construction drawings must be approved by designer prior to beginning fabrication.

Key Plan



Drawing Name

No Place Like Home

Graphic Type

NA

Graphic #

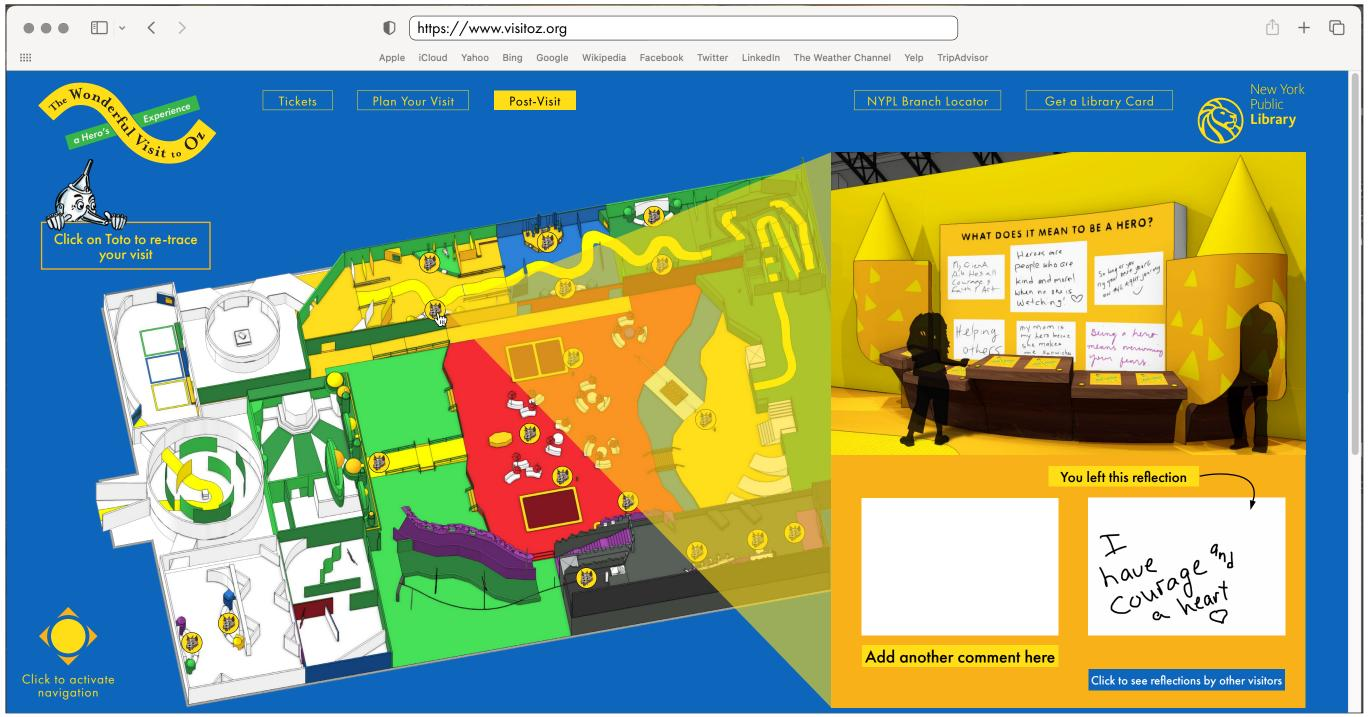
NA

Scale As Noted

12/06/23

Drawing #

Post-Visit Website



Post-Visit website interface

Overview

Visitors can use the unique number on their RFID bracelets to access a personalized website where they can re-trace their visit.

Activities

Click on Toto to access any area that where activated during the visit and leave a comment or see reflections by other visitors.

Outcomes

Building a deeper connection to the exhibition and the content. Fostering community with other exhibition visitors.



Ivar Theorin

Thesis Capstone 2023

Fashion Institute of Technology Exhibition and Experience Design

Project Name

The Wonderful Visit to Oz



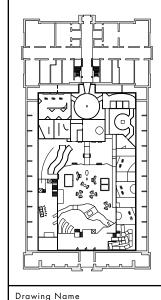
PARK AVENUE ARMORY



Disclaimer

These drawings are for Design Intent purposes only. Contractors are responsible for construction documentation and must verify dimensions in the field. All construction drawings must be approved by designer prior to beginning fabrication.

Key Plan



Post-Visit Website

Graphic Type


NA

Graphic #

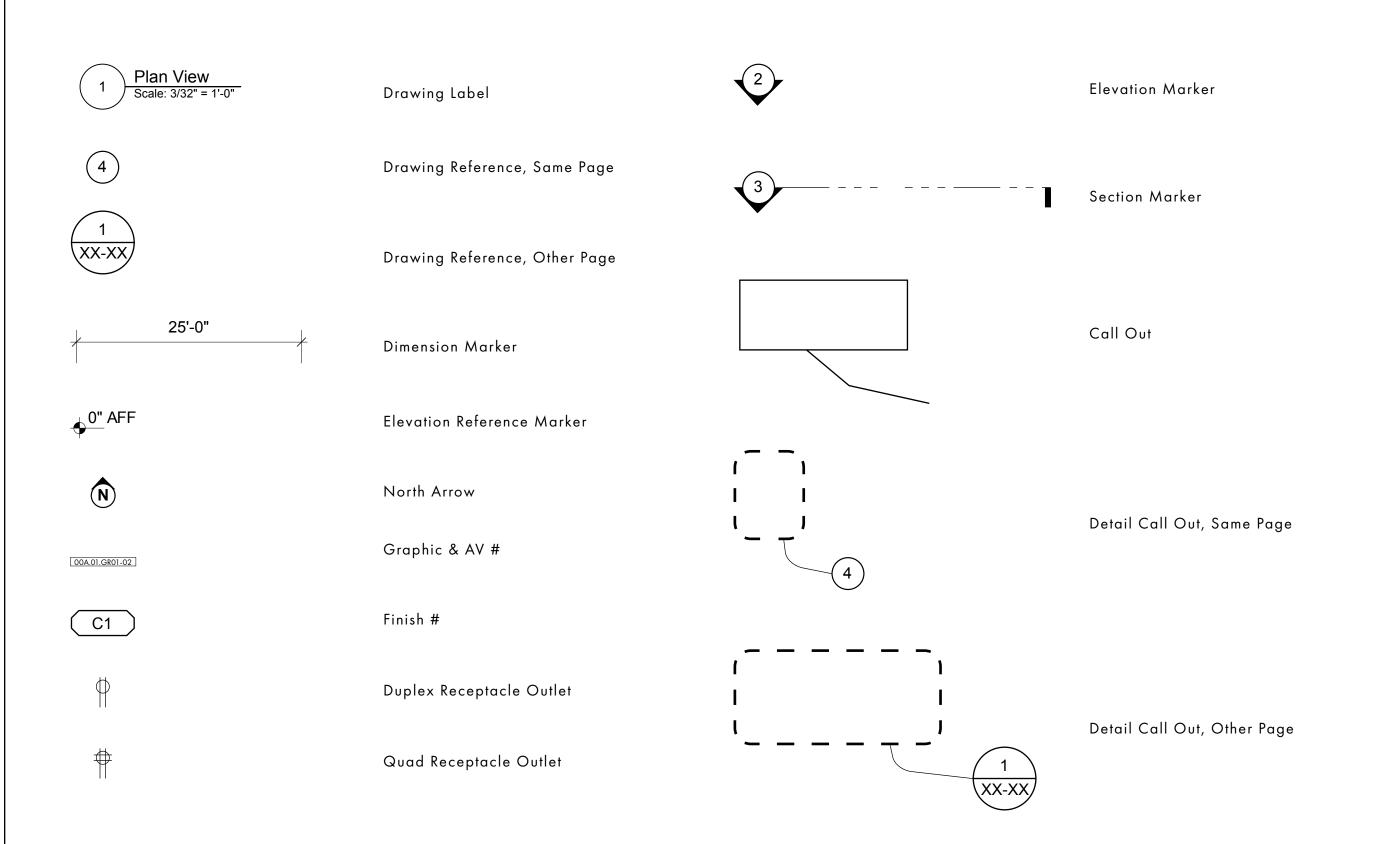
NA

Scale 12/06/23 As Noted

Drawing #



Symbols List





Ivar Theorin

Thesis Capstone 2023 Fashion Institute of Technology Exhibition and Experience Design

Project Name

The Wonderful Visit to Oz

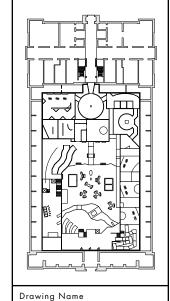




Disclaimer

These drawings are for Design Intent purposes only. Contractors are responsible for construction documentation and must verify dimensions in the field. All construction drawings must be approved by designer prior to beginning fabrication.

Key Plan



Symbols List

Graphic Type

NA

Graphic #

NA

Scale 12/06/23 As Noted

Drawing #

EX.2.01

Graphic Specifications List

GR Type	Description
A 1	Dimensional fabricated shapes, MDF with sealed edges, Spray finish, Mounted with Z-clips
B 1	Cut Vinyl letters for quotes
B2	Inkjet printed Murals, all edges capped
В3	Cut vinyl floor graphic
C1	Silkscreen text
C2	Hand painted outlines
C3	Stenciled wall patterns, see paint schedule for specific colors
D1	Exterior Banners
D2	Transluscent scrim
D3	Stretched fabric murals
E 1	Cut out figures, direct printed on Dibond, mounted with VHB on 1/2" spacer blocks
E2	Cut out discs, high pressure laminate
F 1	Dimensional letters, laser cut acrylic, spray painted satin finish, mounted with pins



Ivar Theorin

Thesis Capstone 2023
Fashion Institute of Technology
Exhibition and Experience Design

Project Name

The Wonderful Visit to Oz

Client



Venue

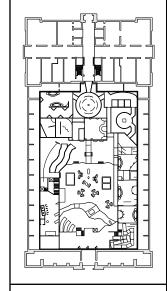




Disclaimer

These drawings are for Design Intent purposes only. Contractors are responsible for construction documentation and must verify dimensions in the field. All construction drawings must be approved by designer prior to beginning fabrication.

Key Plan



Drawing Name

Graphic Spec. List

Graphic Type

NA

Graphic #

NA

As Noted Date 12/06/23

Drawing #

Section:		
00A Entry Approach	GR Type	Description
00A.01.GR01	D1	Exterior Flag Banners
00A.01.GR02	D1	Exterior Flag Banners
00A.01.GR03	D1	Exterior Flag Banners
00A.01.GR04	D1	Exterior Flag Banners
00A.01.GR05	В3	Yellow Brick Road Floor Graphic
00A.02.GR01	B2	Inkjet Mural on Entry Doors
A		
Section:		
Section: 01A Book Rotunda	GR Type	Description
	GR Type	Description Translucent Scrim Banners
01A Book Rotunda	, ·	•
01A Book Rotunda 01A.01.GR01	D2	Translucent Scrim Banners
O1A Book Rotunda 01A.01.GR01 01A.01.GR02	D2 D2	Translucent Scrim Banners Translucent Scrim Banners
01A Book Rotunda 01A.01.GR01 01A.01.GR02 01A.01.GR03	D2 D2 D2	Translucent Scrim Banners Translucent Scrim Banners Translucent Scrim Banners
01 A Book Rotunda 01 A.01.GR01 01 A.01.GR02 01 A.01.GR03 01 A.01.GR04	D2 D2 D2 D2	Translucent Scrim Banners Translucent Scrim Banners Translucent Scrim Banners Translucent Scrim Banners
01 A Book Rotunda 01 A.01.GR01 01 A.01.GR02 01 A.01.GR03 01 A.01.GR04 01 A.01.GR05	D2 D2 D2 D2 D2	Translucent Scrim Banners
01 A Book Rotunda 01 A.01.GR01 01 A.01.GR02 01 A.01.GR03 01 A.01.GR04 01 A.01.GR05 01 A.01.GR06	D2 D2 D2 D2 D2 D2 D2	Translucent Scrim Banners

Section:		
02A Call to Adventure	GR Type	Description
02A.01.GR01	A1	Logo Shape
02A.01.GR02	A1	Logo Shape
02A.01.GR03	A1	Orange Bar
02A.01.GR04	F1	Dimensional Letters
02A.01.GR05	F1	Dimensional Letters
02A.01.GR06	C1	Silkscreen Text
02A.01.GR07	C3	Brick Pattern
02A.02.GR01	E2	RFID Check In
02A.03.GR01	D3	Mural
02A.04.GR01	В3	Floor Graphic
02A.04.GR02	В3	Floor Graphic
02A.04.GR03	В3	Floor Graphic
02A.05.GR01	C2	Figure Outline

02A.05.GR02	C3
02A.05.GR03	B1
02A.05.GR04	A1
02A.05.GR05	C1
02A.05.GR06	C3
02A.05.GR07	E1
02A.05.GR08	E2

Section:

03A Cyclone Theater	GR Type	Description
03A.02.GR01	C2	Figure Outline
03A.02.GR02	C3	Brick Pattern
03A.02.GR03	B1	Wall Quote

Brick Pattern

Wall Quote

Silkscreen Text Brick Pattern

Cut Out Figure

Cut Out Figure

Dimensional Shape

Section:

04A Scarecrow	GR Type	Description
04A.01.GR01	D2	Translucent Scrim Banners
04A.01.GR02	D2	Translucent Scrim Banners
04A.01.GR03	D2	Translucent Scrim Banners
04A.01.GR04	D2	Translucent Scrim Banners
04A.01.GR05	D2	Translucent Scrim Banners
04A.01.GR06	D2	Translucent Scrim Banners
04A.02.GR01	A1	Dimensional Shape
04A.02.GR02	C1	Silkscreen Text
04A.02.GR03	C3	Brick Pattern
04A.02.GR04	E1	Cut Out Figure
04A.03.GR01	E2	RFID Check In
04A.03.GR02	E2	RFID Check In
04A.04.GR03	E2	RFID Check In
04A.04.GR04	E2	RFID Check In
04A.04.GR05	E2	RFID Check In
04A.04.GR06	E2	RFID Check In



Ivar Theorin

Thesis Capstone 2023
Fashion Institute of Technology
Exhibition and Experience Design

Project Name

The Wonderful Visit to Oz

Client



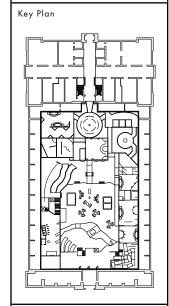
Venue

PARK AVENUE ARMORY



Disclaimer

These drawings are for Design Intent purposes only. Contractors are responsible for construction documentation and must verify dimensions in the field. All construction drawings must be approved by designer prior to beginning fabrication.



Drawing Name

Graphic Schedule p. 01

12/06/23

Graphic Type

NA

Graphic #

Scale
As Noted

Drawing #

Section:			Section:		
05A Tin Woodman	GR Type	Description	06A Cowardly Lion	GR Type	Description
05A.01.GR01	D2	Translucent Scrim Banners	06A.01.GR01	D2	Translucent Scrim Banners
05A.01.GR02	D2	Translucent Scrim Banners	06A.01.GR02	D2	Translucent Scrim Banners
05A.01.GR03	D2	Translucent Scrim Banners	06A.01.GR03	D2	Translucent Scrim Banners
05A.01.GR04	D2	Translucent Scrim Banners	06A.01.GR04	D2	Translucent Scrim Banners
05A.01.GR05	D2	Translucent Scrim Banners	06A.02.GR01	A1	Dimensional Shape
05A.01.GR06	D2	Translucent Scrim Banners	06A.02.GR02	C1	Silkscreen Text
05A.02.GR01	A1	Dimensional Shape	06A.02.GR03	C3	Brick Pattern
05A.02.GR02	C1	Silkscreen Text	06A.02.GR04	E1	Cut Out Figure
05A.02.GR03	C3	Brick Pattern	06A.03.GR01	E2	RFID Check In
05A.02.GR04	E1	Cut Out Figure	06A.03.GR02	E2	RFID Check In
05A.03.GR01	E2	RFID Check In	06A.03.GR03	E2	RFID Check In
05A.03.GR02	E2	RFID Check In	06A.03.GR04	E2	RFID Check In
05A.04.GR03	E2	RFID Check In	06A.03.GR05	E2	RFID Check In
05A.04.GR04	E2	RFID Check In	06A.03.GR06	E2	RFID Check In
05A.04.GR05	E2	RFID Check In	06A.05.GR01	C2	Figure Outline
05A.04.GR06	E2	RFID Check In	06A.05.GR02	C3	Brick Pattern
			06A.05.GR03	B1	Wall Quote
			06A.05.GR04	E2	RFID Check In
			06A.05.GR05	E2	RFID Check In
			06A.05.GR06	E2	RFID Check In



Ivar Theorin

Thesis Capstone 2023 Fashion Institute of Technology Exhibition and Experience Design

Project Name

The Wonderful Visit to Oz



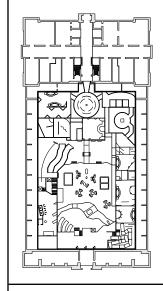




Disclaimer

These drawings are for Design Intent purposes only. Contractors are responsible for construction documentation and must verify dimensions in the field. All construction drawings must be approved by designer prior to beginning fabrication.

Key Plan



Drawing Name

Graphic Schedule p. 02

Graphic Type

NA

Graphic #

NA

Scale As Noted

12/06/23

Drawing #

Section:			10A.03.GR01	E2	RFID Check In
07A Deep Woods	GR Type	Description	10A.04.GR01	E2	RFID Check In
07A.01.GR01	D2	Translucent Scrim Banners			
07A.01.GR02	D2	Translucent Scrim Banners	Section:		
07A.01.GR03	D2	Translucent Scrim Banners	11 A Emerald City	GR Type	Description
07A.01.GR04	D2	Translucent Scrim Banners	11 A.01.GR01	E2	RFID Check In
07A.01.GR05	D2	Translucent Scrim Banners			
07A.01.GR06	D2	Translucent Scrim Banners	Section:		
07A.01.GR07	D2	Translucent Scrim Banners	12A Forest	GR Type	Description
07A.01.GR08	D2	Translucent Scrim Banners	12A.01.GR01	B2	Inkjet Mural
			12A.02.GR01	В2	Inkjet Mural
Section:			12A.03.GR01	В2	Inkjet Mural
08A Overlook	GR Type	Description	12A.04.GR01	B2	Inkjet Mural
08A.01.GR01	A1	Dimensional Shape			
08A.01.GR02	C1	Silkscreen Text	Section:		
08A.01.GR03	C3	Brick Pattern	13A Wicked Witch	GR Type	Description
08A.01.GR04	E1	Cut Out Figure	13A.01.GR01	A1	Dimensional Shape
08A.02.GR01	E2	RFID Check In	13A.01.GR02	C1	Silkscreen Text
08A.02.GR02	D3	Mural	13A.01.GR03	C3	Brick Pattern
08A.03.GR01	E2	RFID Check In	13A.01.GR04	E1	Cut Out Figure
08A.03.GR02	E2	RFID Check In	13A.02.GR01	E2	RFID Check In
08A.03.GR03	E2	RFID Check In	13A.02.GR02	E2	RFID Check In
08A.04.GR01	D3	Mural	13A.02.GR03	E2	RFID Check In
			13A.02.GR04	E2	RFID Check In
Section:			13A.02.GR05	E2	RFID Check In
09A River Crossing	GR Type	Description	13A.02.GR06	E2	RFID Check In
09A.01.GR01	E2	RFID Check In	13A.03.GR01	A1	Dimensional Shape
		2 33	13A.03.GR02	C1	Silkscreen Text
Section:			13A.03.GR03	C3	Brick Pattern
10A River Crossing	GR Type	Description	13A.03.GR04	E1	Cut Out Figure
10A.01.GR01	E2	RFID Check In	13A.05.AV01	AV	Interactive Game
10A.02.GR01	E2	RFID Check In	13A.06.GR01	E2	RFID Check In
1071102.01101		KIID CHCCK III			



Ivar Theorin

Thesis Capstone 2023
Fashion Institute of Technology
Exhibition and Experience Design

Project Name

The Wonderful Visit to Oz

Client



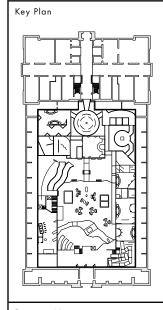
enue





Disclaimer

These drawings are for Design Intent purposes only. Contractors are responsible for construction documentation and must verify dimensions in the field. All construction drawings must be approved by designer prior to beginning fabrication.



Drawing Name

Graphic Schedule p. 03

Graphic Type **NA**

Graphic #

NA

Scale **As Noted**

12/06/23

Drawing #

\sim	. •	
\	ction	•
JE	ction	

13A Wicked Witch	GR Type	Description	
13A.07.GR01	C2	Figure Outline	
13A.07.GR02	C3	Brick Pattern	
13A.07.GR03	B1	Wall Quote	

Section:

GR Type	Description
E1	Cut Out Figure
	E1 E1 E1

Section:

15A Oz Reveal	GR Type	Description
15A.01.GR01	D2	Translucent Scrim
15A.02.GR01	C2	Figure Outline
15A.02.GR02	B1	Wall Quote
15A.04.GR01	B2	Mural
15A.05.GR01	B2	Inkjet Mural
5A.05.GR02	B2	Inkjet Mural

Section:

16A All is Lost	GR Type	Description
16A.01.AV01	AV	Projection
16A.02.GR01	E1	Cut Out Figure
16A.03.GR01	C2	Figure Outline
16A.03.GR02	B1	Wall Quote

Section:

17A Legacy Gallery	GR Type	Description
17A.01.GR01	B2	Inkjet Mural
17A.01.GR02	B2	Inkjet Mural
17A.01.GR03	B2	Inkjet Mural
17A.01.GR04	B2	Inkjet Mural
17A.01.GR05	B2	Inkjet Mural

Section:

18A No Place Like H.	GR Type	Description
18A.01.GR01	C2	Figure Outline
18A.01.GR02	B1	Wall Quote
18A.02.GR01	E2	RFID Check In
18A.02.GR02	E2	RFID Check In
18A.02.GR03	E2	RFID Check In
18A.02.GR04	E2	RFID Check In
18A.02.GR05	E2	RFID Check In
18A.02.GR06	E2	RFID Check In



Ivar Theorin

Thesis Capstone 2023 Fashion Institute of Technology Exhibition and Experience Design

Project Name

The Wonderful Visit to Oz



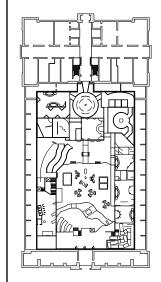




Disclaimer

These drawings are for Design Intent purposes only. Contractors are responsible for construction documentation and must verify dimensions in the field. All construction drawings must be approved by designer prior to beginning fabrication.

Key Plan



Drawing Name

Graphic Schedule p. 04

Graphic Type

NA

Graphic #

NA

Scale As Noted

12/06/23

Drawing #

Finish Specifications

Paints

Finish #	Manufacturer	Spec name	Spec#	Finish
P1	Benjamin Moore	Yolk	2023-10	Eggshell
P2	Benjamin Moore	Mandarin Orange	2018-20	Eggshell
P3	Benjamin Moore	Lizard Green	2030-10	Eggshell
P4	Benjamin Moore	Clover Green	2034-10	Eggshell
P5	Benjamin Moore	Tomato Red	2010-10	Eggshell
P6	Benjamin Moore	Classic Burgundy	HC-182	Eggshell
P7	Benjamin Moore	Lilac Pink	2074-40	Eggshell
P8	Benjamin Moore	Grape Juice	2074-10	Eggshell
P9	Benjamin Moore	Big Country Blue	2066-30	Eggshell
P10	Benjamin Moore	Patriot Blue	2064-20	Eggshell
P11	Benjamin Moore	Raccoon Fur	2126-20	Eggshell
P12	Benjamin Moore	Black Tar	2126-10	Eggshell

Carpet

Finish #	Manufacturer	Spec name	Spec #	Туре
C1	Enhance a Color	Custom Dye Sub	Brick Road Pattern	Carpet Tiles
C2	Shaw Carpet	Tangerine Twist	00630	Carpet Tiles
C3	Shaw Carpet	Leap Frog	00331	Carpet Tiles
C4	Shaw Carpet	Cobal Vibe	00431	Carpet Tiles
C5	Shaw Carpet	Fire Engine	00832	Carpet Tiles
C6	Shaw Carpet	Grape Jelly	00931	Carpet Tiles
C7	Milliken	Apple	FWK 141	Carpet Tiles

Powder Coat

Finish #	Manufacturer	Spec name	Spec #	Finish
PC1	Tiger Drylac	Crimson Red	LRV 14.9	Gloss
PC2	Tiger Drylac	Kryptonite Green	LRV 21.7	Gloss

Scenic Treatments

Finish #	Manufacturer	Spec name	Spec #	Finish
SC1		Faux Wood Grain	Fabricator to Advice	
SC2		Faux Stucco	Fabricator to Advice	
SC3		Faux Stone	Fabricator to Advice	

Metals

Finish #	Manufacturer	Spec name	Spec #	Finish
M1	TBD	Stainless Steel	Fabricator to Advice	Brushed



Ivar Theorin

Thesis Capstone 2023
Fashion Institute of Technology
Exhibition and Experience Design

Project Name

The Wonderful Visit to Oz

Client



Venue

PARK AVENUE ARMORY



Disclaimer

These drawings are for Design Intent purposes only. Contractors are responsible for construction documentation and must verify dimensions in the field. All construction drawings must be approved by designer prior to beginning fabrication.

Key Plan

Drawing Name

Finish Specifications

12/06/23

Graphic Type

NA

NA

Scale
As Noted

Graphic #

Drawing #

AV Specifications

AV#	Manufacturer	Product name	Product #	Туре
AV1	Samsung	Freestyle	NA	Compact Projector
AV2	Epson	Epson EpiqVision	LS800B	Short Throw Projector
AV3	BenQ	10000lms WUXGA	LU9800	Laser Projector
AV4	TBD	Media Integrator to Advice		Custom Touchscreen Overlays
AV 5	TBD	Media Integrator to Advice		RFID Scanning System
AV6	RFC	ART	945-A	Speakers



Ivar Theorin

Thesis Capstone 2023
Fashion Institute of Technology
Exhibition and Experience Design

Project Name

The Wonderful Visit to Oz



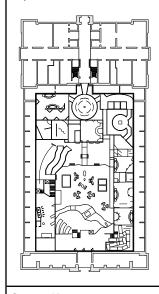




Disclaimer

These drawings are for Design Intent purposes only. Contractors are responsible for construction documentation and must verify dimensions in the field. All construction drawings must be approved by designer prior to beginning fabrication.

Key Plan



Drawing Name

AV Specifications

Graphic Type

NA

Graphic #

NA

Scale As Noted

12/06/23

Drawing #

AV Schedule p. 01

05A.02.AV04

AV4

Projection

Section:			Section:		
00A Entry Approach	AV Type	Description	06A Cowardly Lion	AV Type	Description
00A.01.AV01	AV5	RFID Check-In	06A.01.AV01	AV5	RFID Check-In
			06A.01.AV02	AV4	Interactive Interface
			06A.01.AV03	AV1	Interactive Rear Projection
Section:			06A.01.AV04	AV4	Projection
02A Call to Adventure	AV Type	Description	06A.02.AV01	AV5	RFID Check-In
02A.02.AV01	AV5	RFID Check-In			
			Section:		
Section:			08A Overlook	AV Type	Description
03A Cyclone Theater	AV Type	Description	08A.01.AV01	AV5	RFID Check-In
03A.01.AV01	AV3	Rear Projection	08A.01.AV01	AV5	RFID Check-In
03A.02.AV02	AV6	Speakers			
			Section:		
Section:			09A River Crossing	AV Type	Description
04A Scarecrow	AV Type	Description	09A.01.AV01	AV5	RFID Check-In
04A.01.AV01	AV5	RFID Check-In			
04A.01.AV02	AV4	Interactive Interface	Section:		
04A.02.AV01	AV5	RFID Check-In	10A Poppy Field	AV Type	Description
04A.02.AV02	AV4	Interactive Interface	10A.01.AV01	AV5	RFID Check-In
04A.02.AV03	AV1	Interactive Rear Projection	10A.02.AV01	AV5	RFID Check-In
04A.02.AV04	AV4	Projection	10A.02.AV02	AV4	Interactive Interface
			10A.03.AV01	AV5	RFID Check-In
Section:			10A.03.AV02	AV5	RFID Check-In
05A Tin Woodman	AV Type	Description			
05A.01.AV01	AV5	RFID Check-In	Section:		
05A.01.AV02	AV4	Interactive Interface	11 A Emerald City	AV Type	Description
05A.02.AV01	AV5	RFID Check-In	11 A.01.AV01	AV5	RFID Check-In
05A.02.AV02	AV4	Interactive Interface	11 A.02.AV01	AV3	Immersive Projection
05A.02.AV03	AV1	Interactive Rear Projection	11 A.02.AV02	AV6	Speakers
054 00 41/07					



Ivar Theorin

Thesis Capstone 2023
Fashion Institute of Technology
Exhibition and Experience Design

Project Name

The Wonderful Visit to Oz

Client



Venue

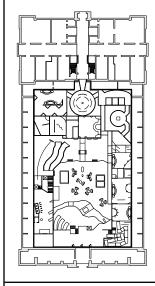




Disclaimer

These drawings are for Design Intent purposes only. Contractors are responsible for construction documentation and must verify dimensions in the field. All construction drawings must be approved by designer prior to beginning fabrication.

Key Plan



Drawing Name

AV Schedule P. 01

Graphic Type

NA

Graphic #

NA

Scale
As Noted

12/06/23

Drawing #

AV Schedule p. 02

Section:

13A Wicked Witch	AV Type	Description
13A.01.AV01	AV5	RFID Check-In
13A.02.AV01	AV5	RFID Check-In
13A.02.AV02	AV4	Interactive Interface
13A.03.AV01	AV5	RFID Check-In
13A.04.AV01	AV5	RFID Check-In

Section:

16A All is Lost **AV Type** Description 13A.01.AV01 AV3 Rear Projection

Section:

18A No Place Like H.	AV Type	Description
18A.01.AV01	AV5	RFID Check-In
18A.01.AV02	AV4	Interactive Interface
18A.01.AV03	AV1	Interactive Rear Projection
18A.01.AV04	AV4	Projection
18A.02.AV01	AV5	RFID Check-In
18A.02.AV02	AV4	Interactive Interface
18A.02.AV03	AV1	Interactive Rear Projection
18A.02.AV04	AV4	Projection



Ivar Theorin

Thesis Capstone 2023
Fashion Institute of Technology
Exhibition and Experience Design

Project Name

The Wonderful Visit to Oz



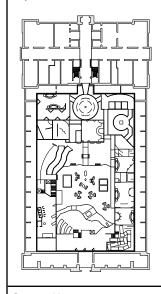




Disclaimer

These drawings are for Design Intent purposes only. Contractors are responsible for construction documentation and must verify dimensions in the field. All construction drawings must be approved by designer prior to beginning fabrication.

Key Plan



Drawing Name

AV Schedule P. 02

Graphic Type

NA

Graphic # NA

Scale As Noted

12/06/23

Drawing #

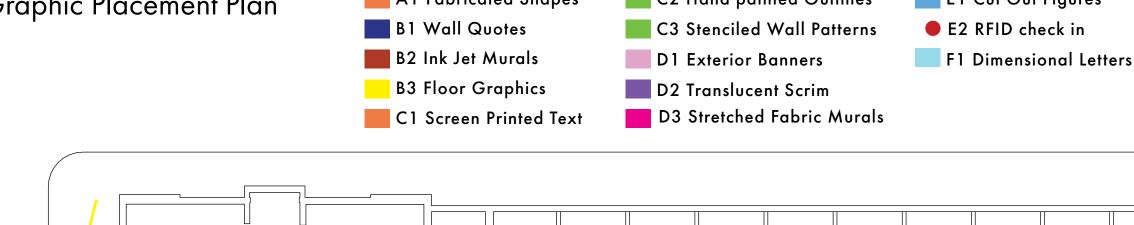


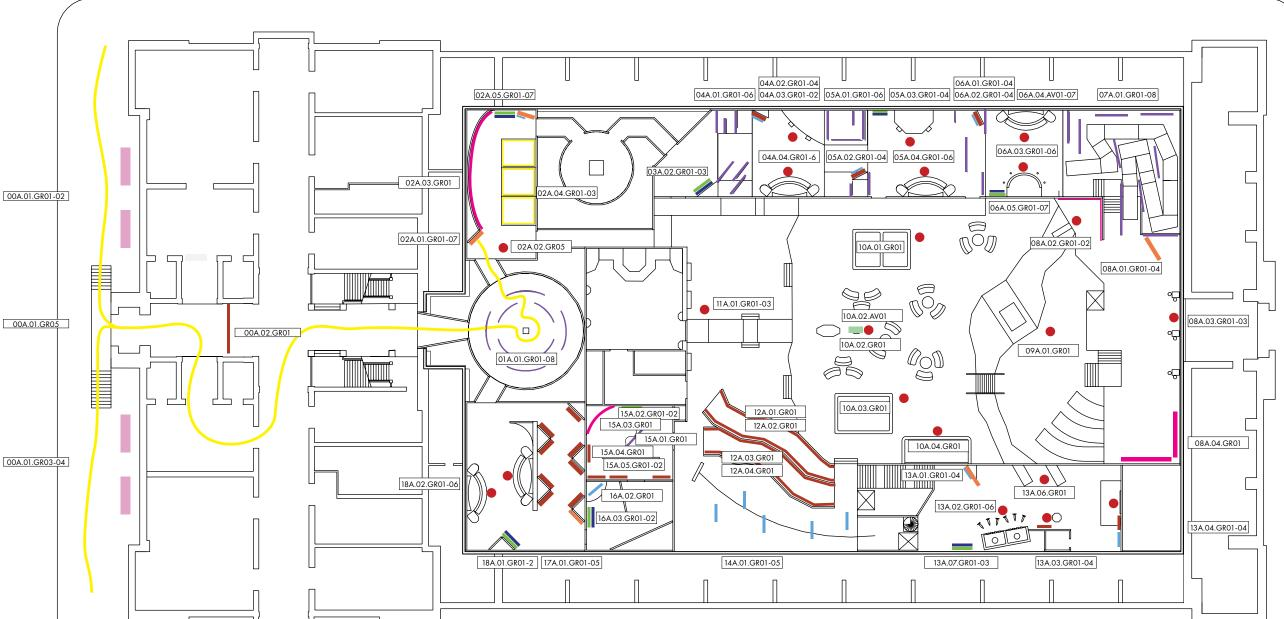


A1 Fabricated Shapes

C2 Hand painted Outlines

E1 Cut Out Figures





Floorplan



Ivar Theorin

Thesis Capstone 2023

Fashion Institute of Technology Exhibition and Experience Design

Project Name

The Wonderful Visit to Oz



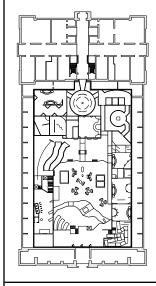




Disclaimer

These drawings are for Design Intent purposes only. Contractors are responsible for construction documentation and must verify dimensions in the field. All construction drawings must be approved by designer prior to beginning fabrication.

Key Plan



Drawing Name

Graphic Placement Plan

12/06/23

Graphic Type

Graphic #

NA

Scale As Noted

Drawing #

AV Plan

AV1 Compact Projector

AV2 Short Throw Projector

AV5 RFID check inAV6 Speakers

AV4 Touchscreen Overlay

AV3 Laser Projector

04A.01.AV01-02 05A.01.AV01-02 06A.01.AV01-04 04A.02.AV01-04 05A.02.AV01-04 06A.02.AV01 10A.01.AV01 02A.02.AV01 11 A.02.AV01-02 11 A.01.AV01 08A.01.AV02 09A.01.AV01 10A.03.AV01-02 Tickets & 18A.02.AV01-04 **RFID Bracelets** 18A.01.AV01-04 00A.01.AV01 13A.04.AV01 13A.03.AV01 16A.01.AV01

1 Floorplan
Scale: 1:400



Ivar Theorin

Thesis Capstone 2023
Fashion Institute of Technology
Exhibition and Experience Design

Project Name

The Wonderful Visit to Oz

Client



Venue

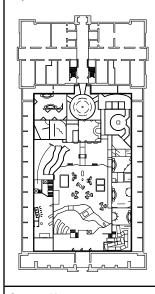




Disclaimer

These drawings are for Design Intent purposes only. Contractors are responsible for construction documentation and must verify dimensions in the field. All construction drawings must be approved by designer prior to beginning fabrication.

Key Plan



Drawing Name

AV Plan

Graphic Type

l na

Graphic #

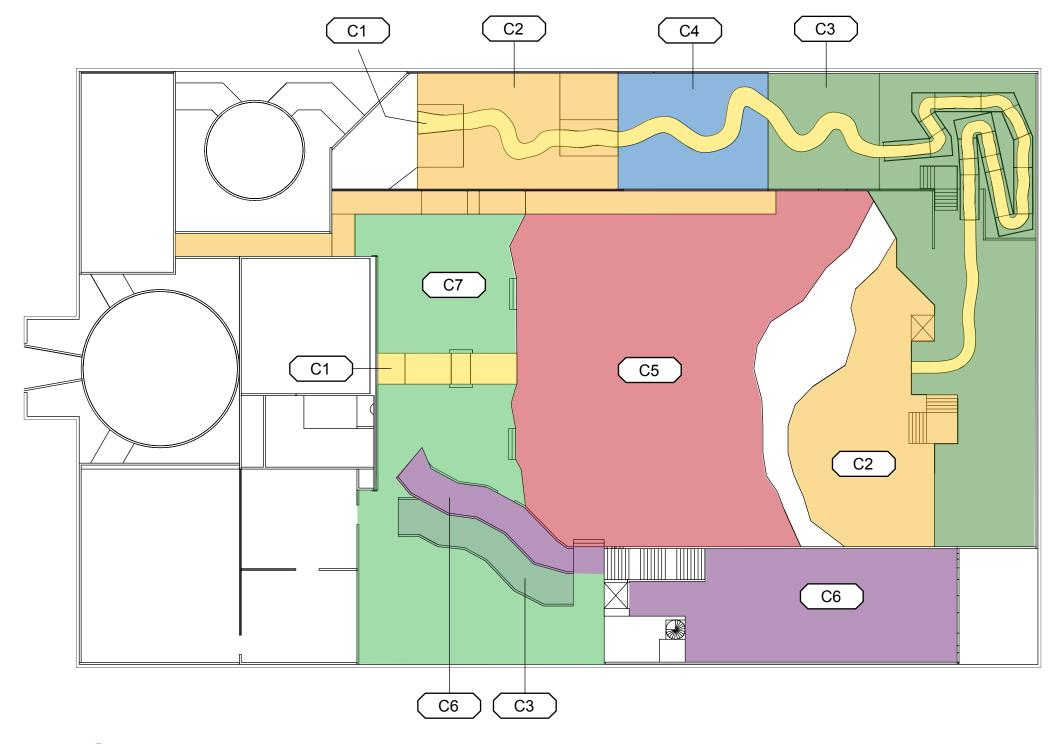
NA

Scale **As Noted**

12/06/23

Drawing #

Floor Finish Plan



Floor Finish Plan
Scale: 1:300



Ivar Theorin

Thesis Capstone 2023
Fashion Institute of Technology
Exhibition and Experience Design

Project Name

The Wonderful Visit to Oz



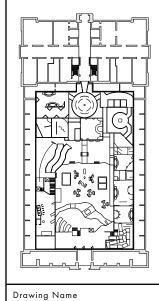




Disclaimer

These drawings are for Design Intent purposes only. Contractors are responsible for construction documentation and must verify dimensions in the field. All construction drawings must be approved by designer prior to beginning fabrication.

Key Plan



Floor Finish Plan

Graphic Type

NA

Graphic #

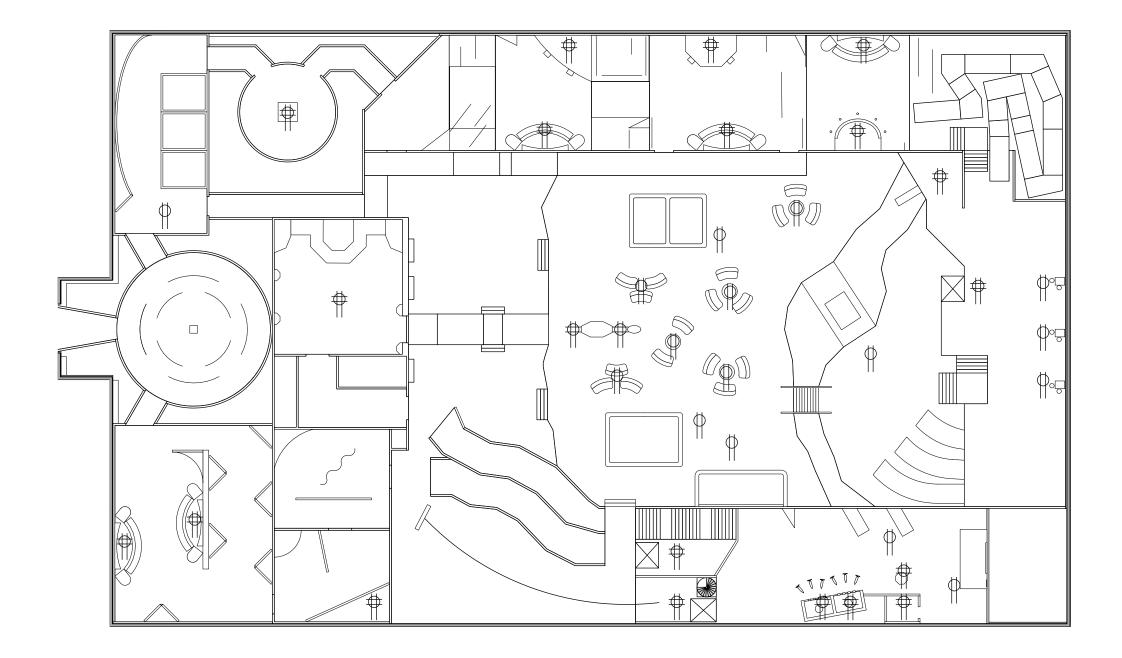
NA

Scale As Noted

12/06/23

Drawing #

Power Plan







Ivar Theorin

Thesis Capstone 2023
Fashion Institute of Technology
Exhibition and Experience Design

Project Name

The Wonderful Visit to Oz



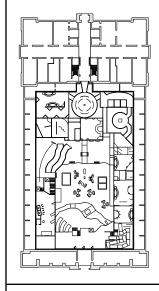




Disclaimer

These drawings are for Design Intent purposes only. Contractors are responsible for construction documentation and must verify dimensions in the field. All construction drawings must be approved by designer prior to beginning fabrication.

Key Plan



Drawing Name

Power Plan

Graphic Type

NA

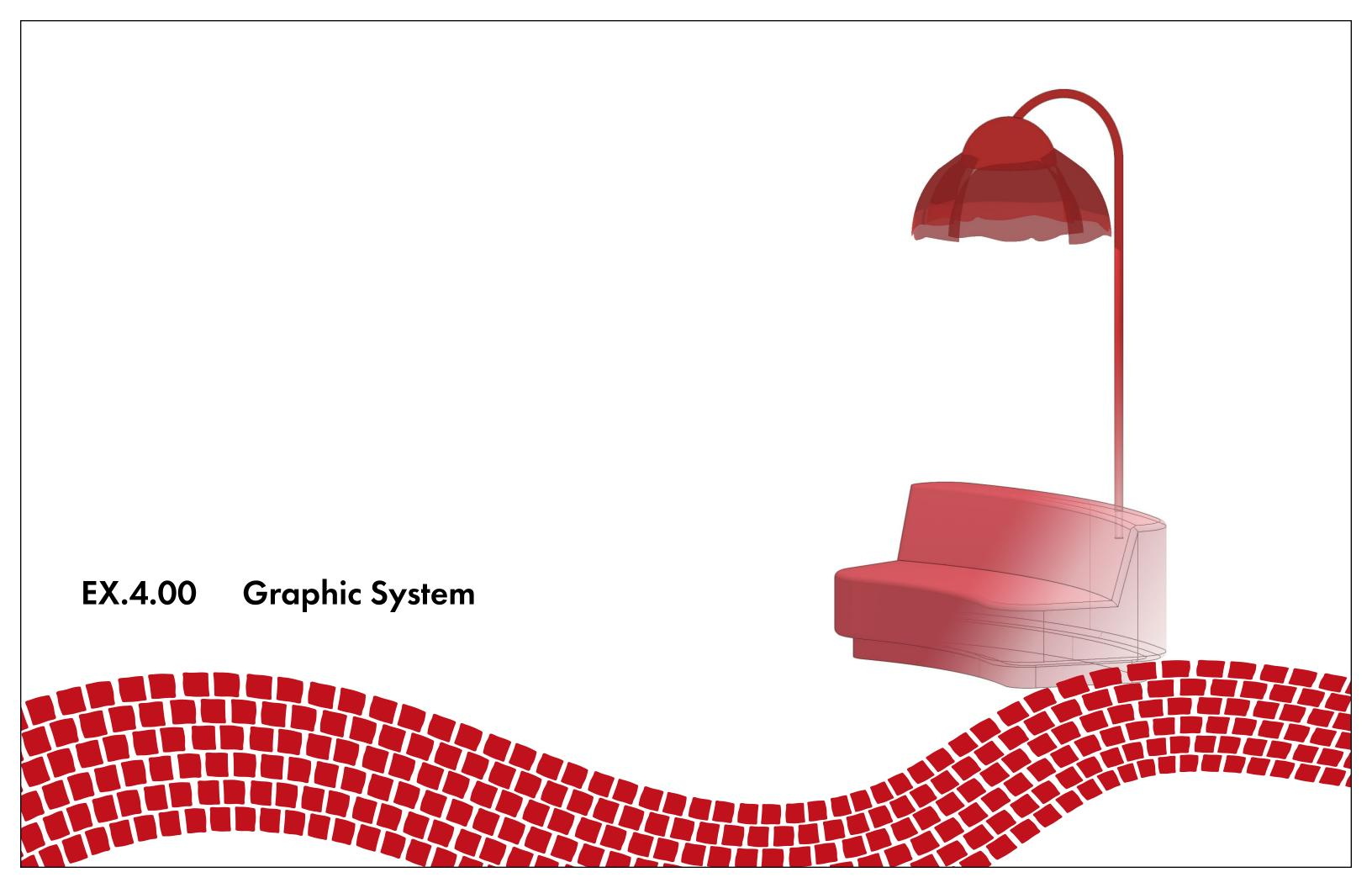
Graphic #

NA

Scale As Noted

12/06/23

Drawing #



Inspiration





Theme park elements




Color and whimsy

Energy



Original Denslow character illustrations



Solid colors



Shapes and negative space



Ivar Theorin

Thesis Capstone 2023
Fashion Institute of Technology
Exhibition and Experience Design

Project Name

The Wonderful Visit to Oz




PARK AVENUE ARMORY



Disclaimer

These drawings are for Design Intent purposes only. Contractors are responsible for construction documentation and must verify dimensions in the field. All construction drawings must be approved by designer prior to beginning fabrication.

Key Plan



Drawing Name

Inspiration

Graphic Type

Graphic #

NA

NA

Scale 12/06/23 As Noted

Drawing #

Logo







The Wonderful Visit to Oz

a Hero's Experience

Logo inspired by the yellow brick road

Patterns & Shapes







The yellow brick road pattern will be a unifying theme throughout the exhibition. The yellow colorway will be used as a floor graphic for wayfinding and the two tone version for wall backgrounds.

















Ivar Theorin

Thesis Capstone 2023

Fashion Institute of Technology Exhibition and Experience Design

Project Name

The Wonderful Visit to Oz

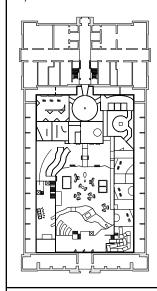






purposes only. Contractors are responsible for construction documentation and must verify dimensions in the field. All construction drawings must be approved by designer prior to beginning fabrication.

Key Plan



Drawing Name

Logo, Patterns & Shapes

Graphic Type

NA

NA

As Noted

12/06/23

Drawing #

EX.4.02



Additional shapes representing the characters in the story









Typography

ABCDEFGHIJKLMNOPQRSTUVWXYZ

abcdefghijklmnopqrstuvwxyz

0123456789 !@#\$%^&*()?

Mrs Eaves OT, Bold Italic

ABCDEFGHIJKLMNOPQRSTUVWXYZ abcdefghijklmnopqrstuvwxyz 0123456789 !@#\$%^&*()?

Futura PT, Various

Call to Adventure

Away from the Ordinary

very hero's journey begins with a call to adventure to go beyond the ordinary world. Parum ea seguidi bea si as adis es volore et idit laut occaboris samus duntum est et eatendit volor aut que expelesequos modi optio offici dit venim comniendus sin renesci aesequost, inctotatatus dolupti onsequam disqui dolupta ium vellam cusandem ut que parumquas aborem. Elignat istorest, to consedici volore et molestiis ut venist evellestiam, sit et

"Do you suppose Oz could give me a heart?"

Mrs Eaves used for quotes

HELP THE COWARDLY LION

Handwritten directives

Colors





Ivar Theorin

Thesis Capstone 2023 Fashion Institute of Technology Exhibition and Experience Design

Project Name

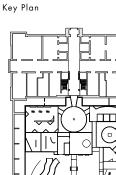
The Wonderful Visit to Oz







These drawings are for Design Inten purposes only. Contractors are responsible for construction documentation and must verify dimensions in the field. All construction drawings must be approved by designer prior to beginning fabrication.



Typography & Colors

Graphic Type

NA

Graphic # NA

As Noted

12/06/23

Drawing #

EX.4.03

Futura used for headers and body copy

Graphic Look & Feel



Brick pattern used for wall backgrounds

Wall quotes using Mrs Eaves Bold Italics

Graphic panels in two tones with top portion at a 20° tilt

Shapes at 20° tilt convey movement



Ivar Theorin

Thesis Capstone 2023
Fashion Institute of Technology
Exhibition and Experience Design

Project Name

The Wonderful Visit to Oz

Client



Venu

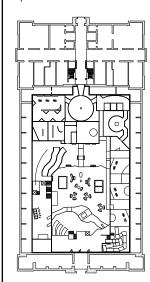




Disclaimer

These drawings are for Design Intent purposes only. Contractors are responsible for construction documentation and must verify dimensions in the field. All construction drawings must be approved by designer prior to beginning fabrication.

Key Plan



Drawing No

Graphic Look & Feel

Graphic Type

NA

Graphic #


NA

Scale **As Noted**

12/06/23

Drawing #

Illustrations & Backgrounds









Ivar Theorin

Thesis Capstone 2023
Fashion Institute of Technology
Exhibition and Experience Design

Project Name

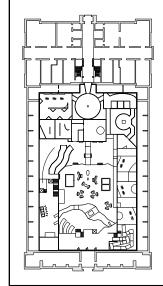
The Wonderful Visit to Oz







These drawings are for Design Intent purposes only. Contractors are responsible for construction documentation and must verify dimensions in the field. All construction drawings must be approved by designer prior to beginning fabrication.



Illustrations & Backgr.

NA

Graphic # NA

12/06/23 As Noted

Drawing #

EX.4.05

Two tone backgrounds with character illustrations

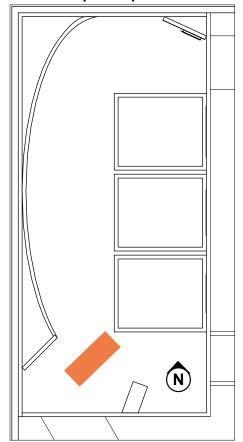
Character outline on two tone background

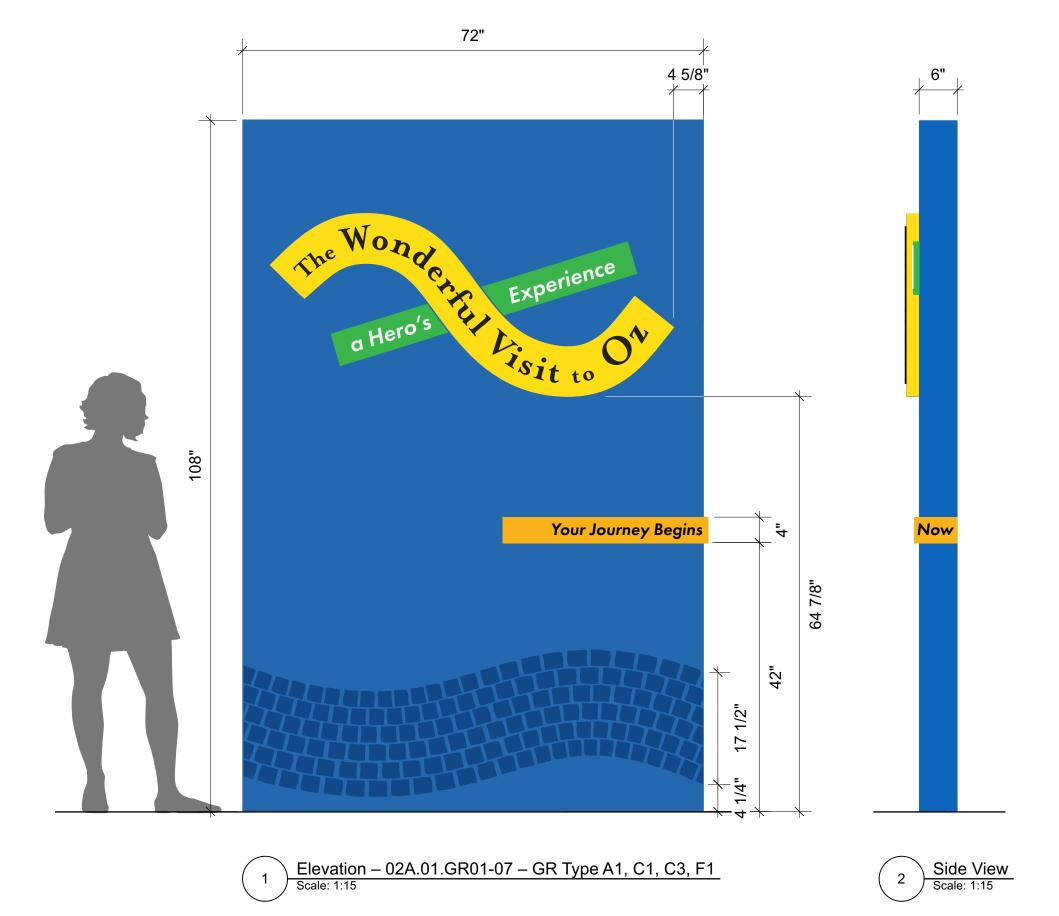
Cropped background images

Exhibition Intro



Gallery Key Plan







Ivar Theorin

Thesis Capstone 2023
Fashion Institute of Technology
Exhibition and Experience Design

Project Name

The Wonderful Visit to Oz



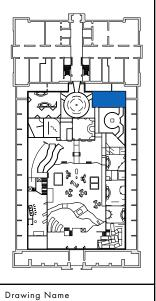




Disclaimer

These drawings are for Design Intent purposes only. Contractors are responsible for construction documentation and must verify dimensions in the field. All construction drawings must be approved by designer prior to beginning fabrication.

Key Plan



Exhibition Intro

Graphic Type

A1, C1, C3, F1

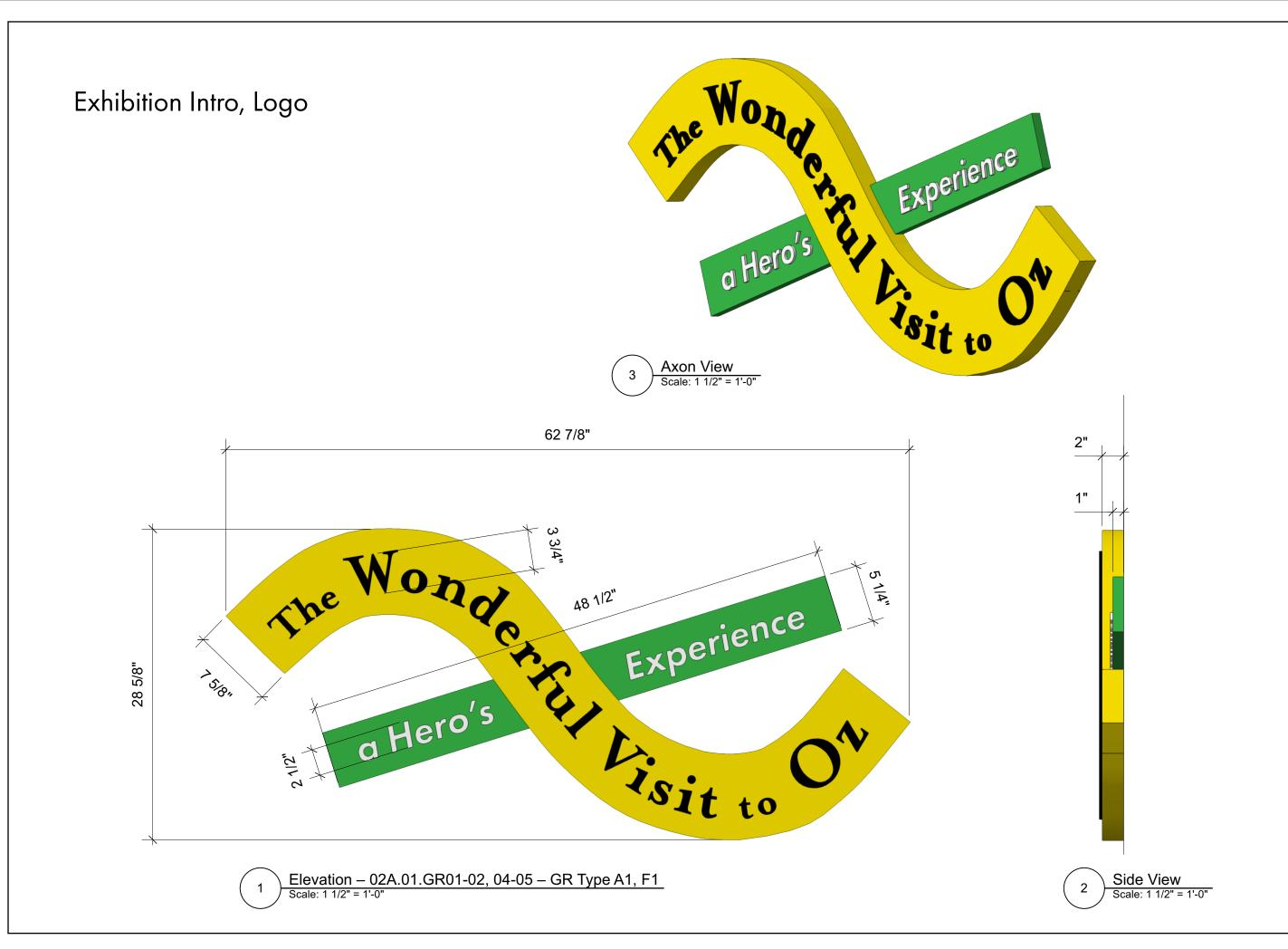
Graphic #

02A.01.GR01-07

Scale

12/06/23 As Noted

Drawing #





Ivar Theorin

Thesis Capstone 2023

Fashion Institute of Technology Exhibition and Experience Design

Project Name

The Wonderful Visit to Oz



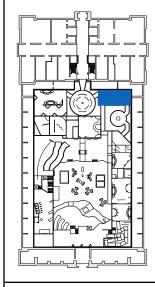




Disclaimer

These drawings are for Design Intent purposes only. Contractors are responsible for construction documentation and must verify dimensions in the field. All construction drawings must be approved by designer prior to beginning fabrication.

Key Plan



Drawing Name

Exhibition Intro, Logo

Graphic Type

A1, F1

Graphic #


02A.01.GR01-02, 04-05


Scale

12/06/23

As Noted Drawing #

Exhibition Intro, Text Bar

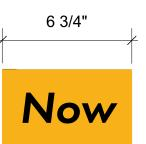




*****4

Your Adventure Begins

Elevation – 02A.01.GR03 & 06 – GR Type A1, C1



3 Side View – 02A.01.GR03 & 06 – GR Type A1, C1
Scale: 1:5



Ivar Theorin

Thesis Capstone 2023
Fashion Institute of Technology
Exhibition and Experience Design

Project Name

The Wonderful Visit to Oz

Client



Venue

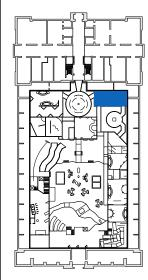




Disclaime

These drawings are for Design Intent purposes only. Contractors are responsible for construction documentation and must verify dimensions in the field. All construction drawings must be approved by designer prior to beginning fabrication.

Key Plan



Drawing Name

Exhibition Intro, Text Bar

Graphic Type
A1, C1

Graphic #

02A.01.GR03, 06

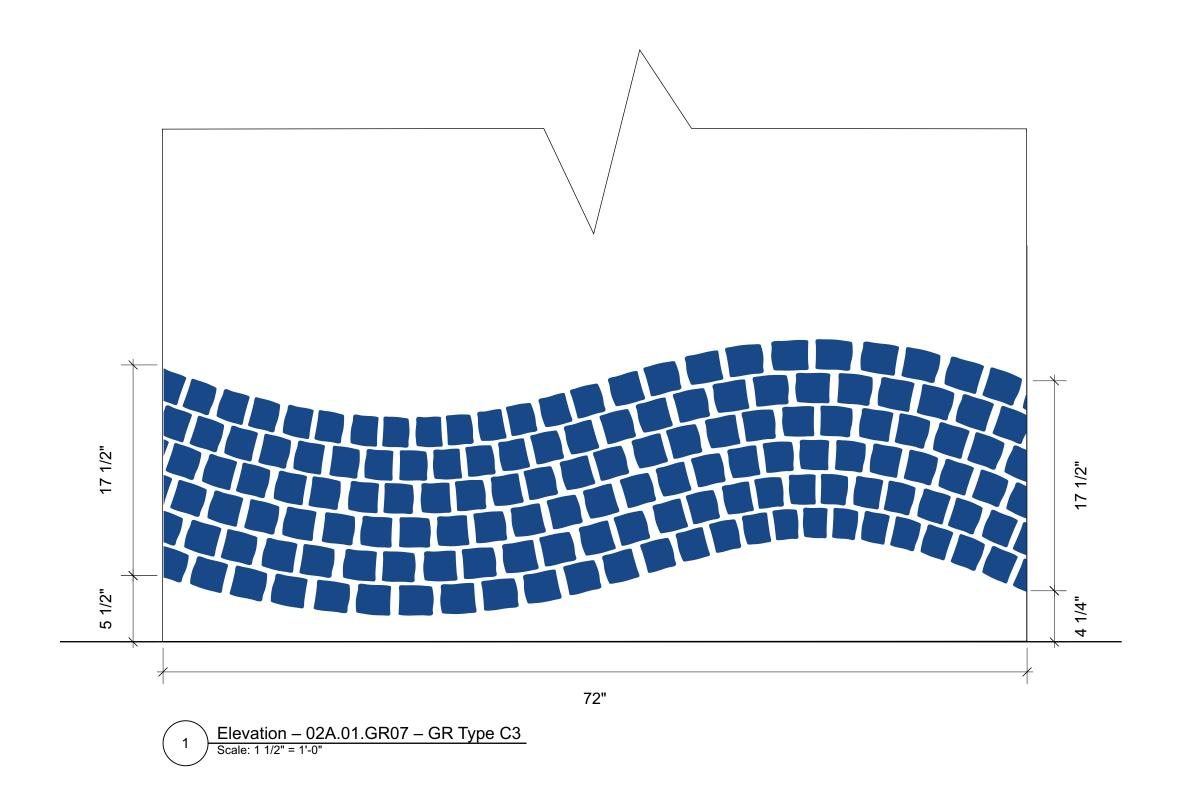
Scale
As Noted

12/06/23

Drawing #

XXX-008

Exhibition Intro, Brick Pattern





Ivar Theorin

Thesis Capstone 2023
Fashion Institute of Technology
Exhibition and Experience Design

Project Name

The Wonderful Visit to Oz

Client



Ven

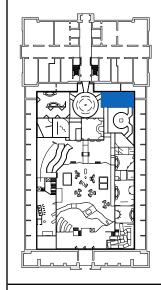




Disclaimer

These drawings are for Design Intent purposes only. Contractors are responsible for construction documentation and must verify dimensions in the field. All construction drawings must be approved by designer prior to beginning fabrication.

Key Plan



Drawing Name

Exh. Intro, Brick Pattern

Graphic Type

СЗ

Graphic #

02A.01.GR07

Scale
As Noted

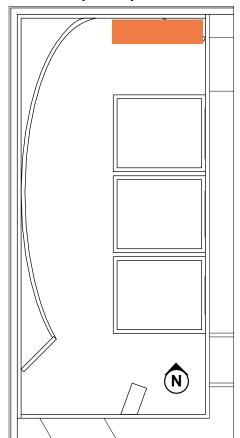
12/06/23


Drawing #

Dorothy's Welcome, Overview



Gallery Key Plan







Ivar Theorin

Thesis Capstone 2023
Fashion Institute of Technology
Exhibition and Experience Design

Project Name

The Wonderful Visit to Oz



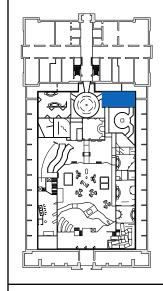




Disclaimer

These drawings are for Design Intent purposes only. Contractors are responsible for construction documentation and must verify dimensions in the field. All construction drawings must be approved by designer prior to beginning fabrication.

Key Plan



Drawing Name

Dorothy's Wel. Overview

Graphic Type

A1, B1, C1, C2, C3, E1

Graphic #

02A.05.GR01-08

Scale As Noted

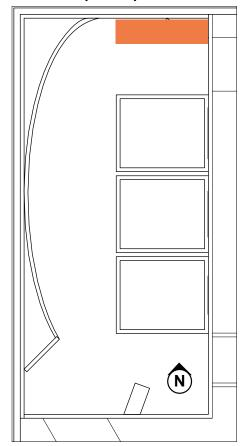
12/06/23

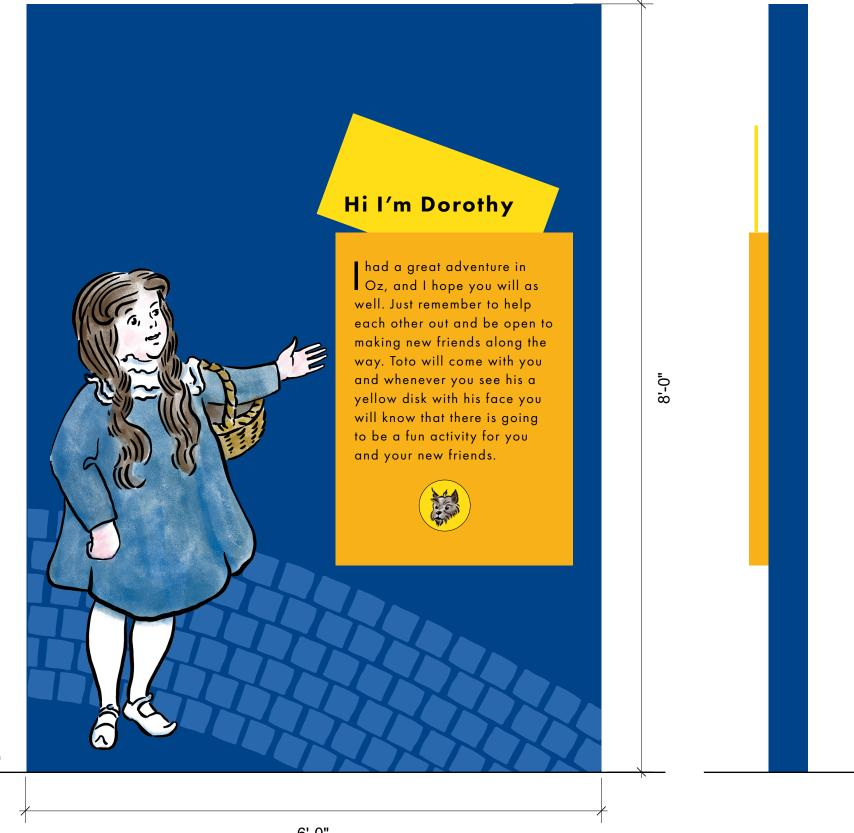
Drawing #

Dorothy's Welcome, Intro Panel



Gallery Key Plan





Ivar Theorin

Thesis Capstone 2023
Fashion Institute of Technology
Exhibition and Experience Design

Project Name

The Wonderful Visit to Oz








These drawings are for Design Intent purposes only. Contractors are responsible for construction documentation and must verify dimensions in the field. All construction drawings must be approved by designer prior to beginning fabrication.

Key Plan



Drawing Name

Dorothy's Wel. Intr. Panel

Graphic Type

A1, C1, C3, E1, E2

Graphic #

02A.05.03-08

Scale As Noted

Side View

12/06/23

Drawing #

EX.4.11

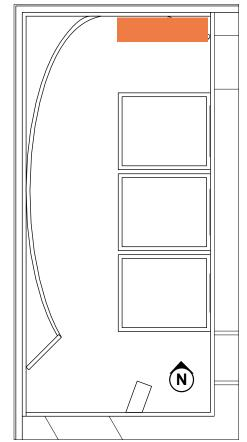
6'-0"

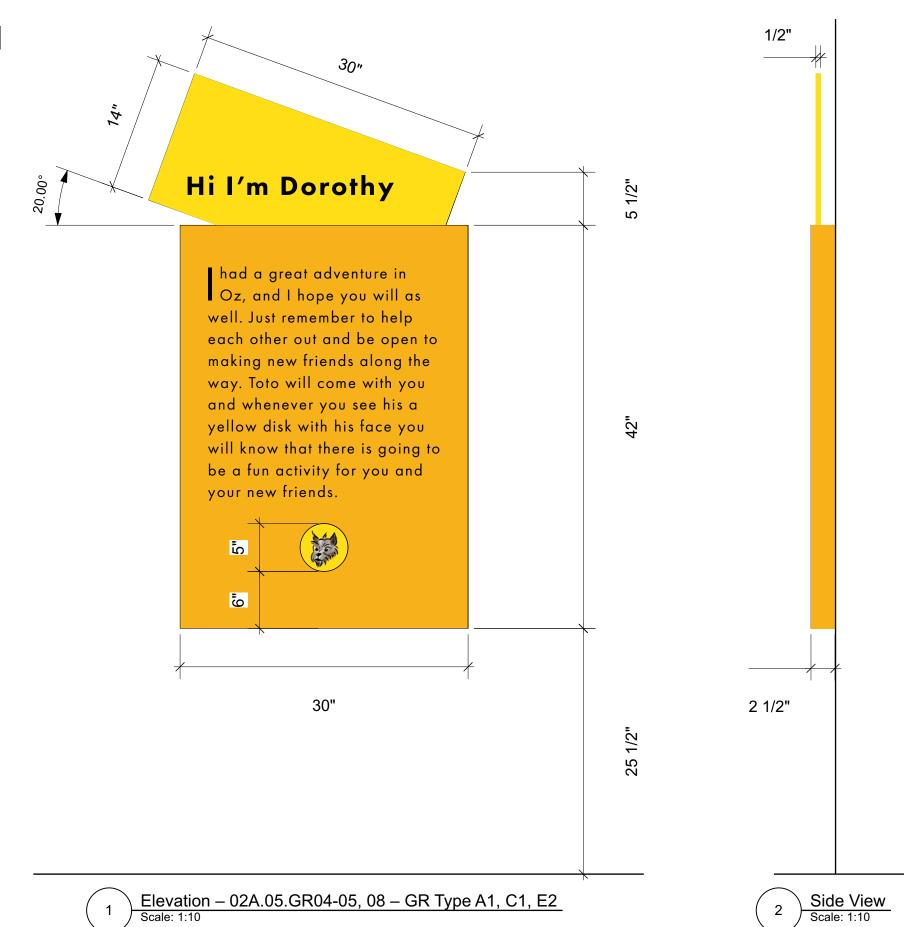
Elevation – 02A.05.GR03-08 – GR Type A1, C1, C3, E1, E2

Dorothy's Welcome, Text Panel



Gallery Key Plan







Ivar Theorin

Thesis Capstone 2023

Fashion Institute of Technology Exhibition and Experience Design

Project Name

The Wonderful Visit to Oz

Client



Venue

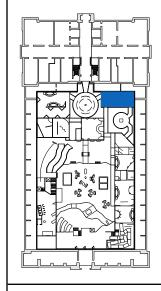




isclaimer

These drawings are for Design Intent purposes only. Contractors are responsible for construction documentation and must verify dimensions in the field. All construction drawings must be approved by designer prior to beginning fabrication.

Key Plan



Drawing Name

Dorothy's Wel. Text Panel

Graphic Type

A1, C1, E2

Graphic #

02A.05.GR04-05, 08

Scale

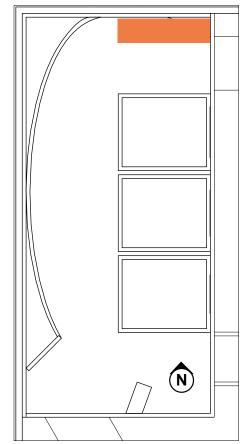
As Noted 12/06/23

Drawing #

Dorothy's Welcome, Cut Out



Gallery Key Plan









Ivar Theorin

Thesis Capstone 2023
Fashion Institute of Technology
Exhibition and Experience Design

Project Name

The Wonderful Visit to Oz



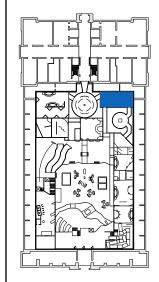




Disclaimer

These drawings are for Design Intent purposes only. Contractors are responsible for construction documentation and must verify dimensions in the field. All construction drawings must be approved by designer prior to beginning fabrication.

Key Plan



Drawing Name

Dorothy's Wel. Cut Out

Graphic Type

Graphic #

02A.05.GR07

Scale As Noted

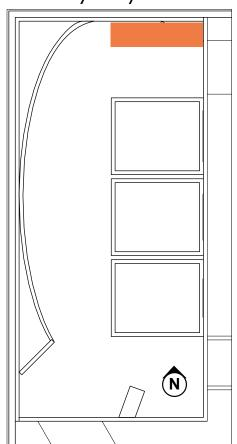
12/06/23

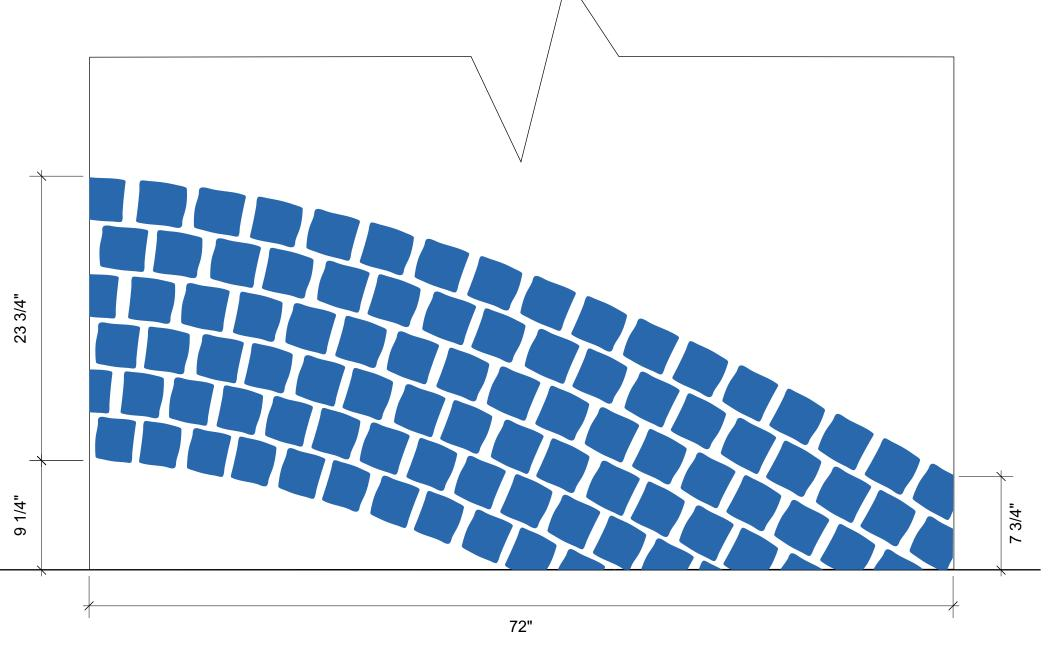
Drawing #

Dorothy's Welcome, Brick Pattern



Gallery Key Plan







Ivar Theorin

Thesis Capstone 2023
Fashion Institute of Technology
Exhibition and Experience Design

Project Name

The Wonderful Visit to Oz

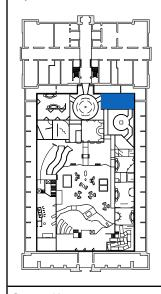




Disclaimer

These drawings are for Design Intent purposes only. Contractors are responsible for construction documentation and must verify dimensions in the field. All construction drawings must be approved by designer prior to beginning fabrication.

Key Plan



Drawing Name

Dorothy's Wel. Brick P.

Graphic Type

Graphic #

02A.05.GR06

Scale

12/06/12

As Noted Drawing #

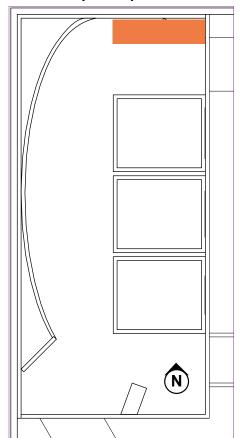
EX.4.14


Elevation - 02A.05.GR06 - GR Type C3
Scale: 1 1/2" = 1'-0"

Dorothy's Welcome, Scenic Mural



Gallery Key Plan







Ivar Theorin

Thesis Capstone 2023
Fashion Institute of Technology
Exhibition and Experience Design

Project Name

The Wonderful Visit to Oz








Disclaimer

These drawings are for Design Intent purposes only. Contractors are responsible for construction documentation and must verify dimensions in the field. All construction drawings must be approved by designer prior to beginning fabrication.

Key Plan



Drawing Name

Dorothy's Wel. Sce. Mur.

Graphic Type

C2, C3

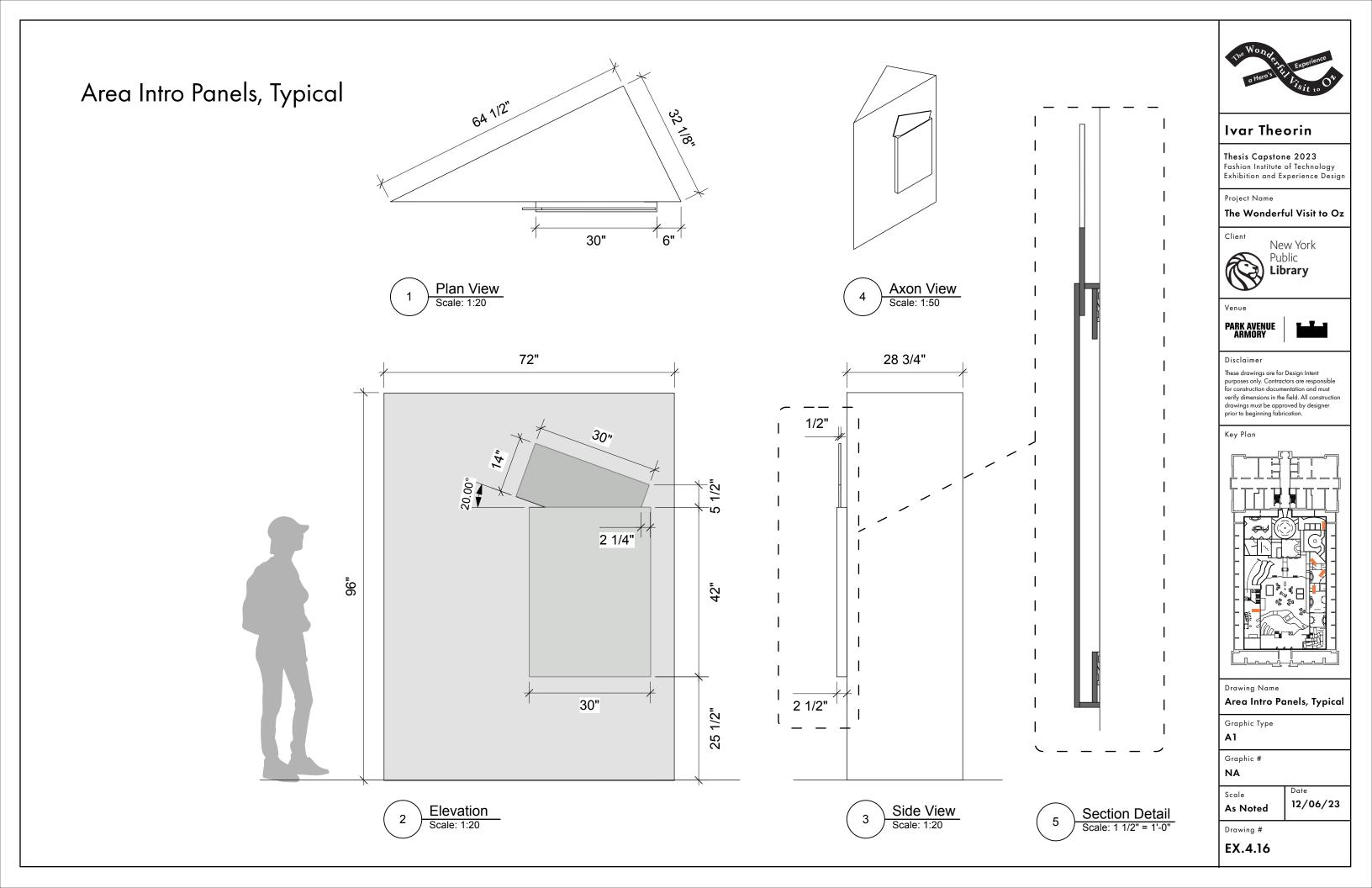
Graphic #

02A.05.01-02


Scale As Noted

12/06/23

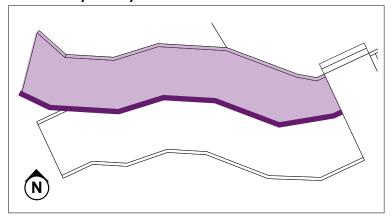
Drawing #




Vinyl Murals, Scary Forest



Gallery Key Plan





16'-0"

Detail – 12A.02.GR01 – GR. Type B2

Scale: 1/2" = 1'-0"

53'-6"



Flattened Elevation – 12A.02.GR01 – GR Type B2
Scale: 1/4" = 1'-0"



Ivar Theorin

Thesis Capstone 2023
Fashion Institute of Technology
Exhibition and Experience Design

Project Name

The Wonderful Visit to Oz

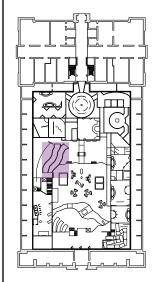




Disclaimer

These drawings are for Design Intent purposes only. Contractors are responsible for construction documentation and must verify dimensions in the field. All construction drawings must be approved by designer prior to beginning fabrication.

Key Plan



Drawing Name

Inkjet Mural, Scary Forest

Graphic Type

GR Type B2

Graphic #

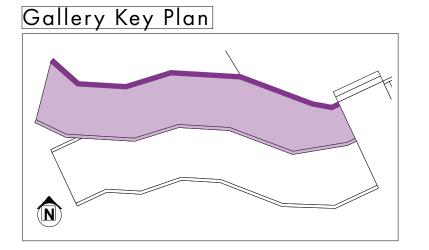
12A.02.GR01

Scale As Noted

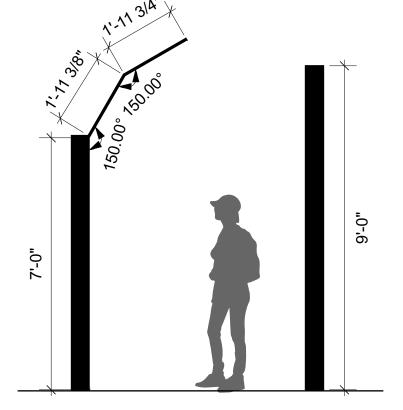
12/06/23

Drawing #

Vinyl Murals, Scary Forest







Section View — 12A.01.GR01 — GR Type B2

Scale: 3/8" = 1'-0"

Cut outs made on-site to match openings in wall 49'-6 1/4" 10'-11 5/8" 7'-0"

Flattened Elevation – 12A.01.GR01 – GR Type B2 Scale: 1/4" = 1'-0"



Ivar Theorin

Thesis Capstone 2023
Fashion Institute of Technology
Exhibition and Experience Design

Project Name

The Wonderful Visit to Oz



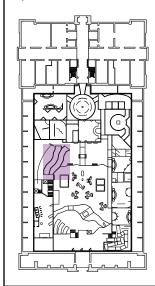
PARK AVENUE ARMORY



Disclaimer

These drawings are for Design Intent purposes only. Contractors are responsible for construction documentation and must verify dimensions in the field. All construction drawings must be approved by designer prior to beginning fabrication.

Key Plan



Drawing Name

Inkjet Mural, Scary Forest

Graphic Type

GR Type B2

Graphic #

12A.01.GR01

Scale

10/31/23 As Noted

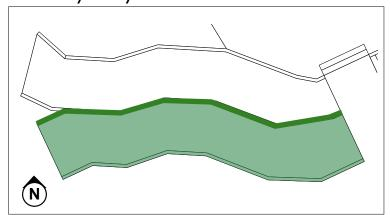
Drawing #


16'-0"

Vinyl Murals, Friendly Forest




Gallery Key Plan





Detail — 12A.03.GR01 — GR Type B2 Scale: 1/2" = 1'-0"

51'-1 5/8"



Flattened Elevation – 12A.03.GR01 – GR Type B2

Scale: 1/4" = 1'-0"



Ivar Theorin

Thesis Capstone 2023
Fashion Institute of Technology
Exhibition and Experience Design

Project Name

The Wonderful Visit to Oz



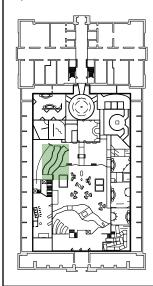
PARK AVENUE ARMORY



Disclaimer

These drawings are for Design Intent purposes only. Contractors are responsible for construction documentation and must verify dimensions in the field. All construction drawings must be approved by designer prior to beginning fabrication.

Key Plan



Drawing Name

Inkjet Mural, Fr. Forest

Graphic Type

GR Type B2

Graphic #

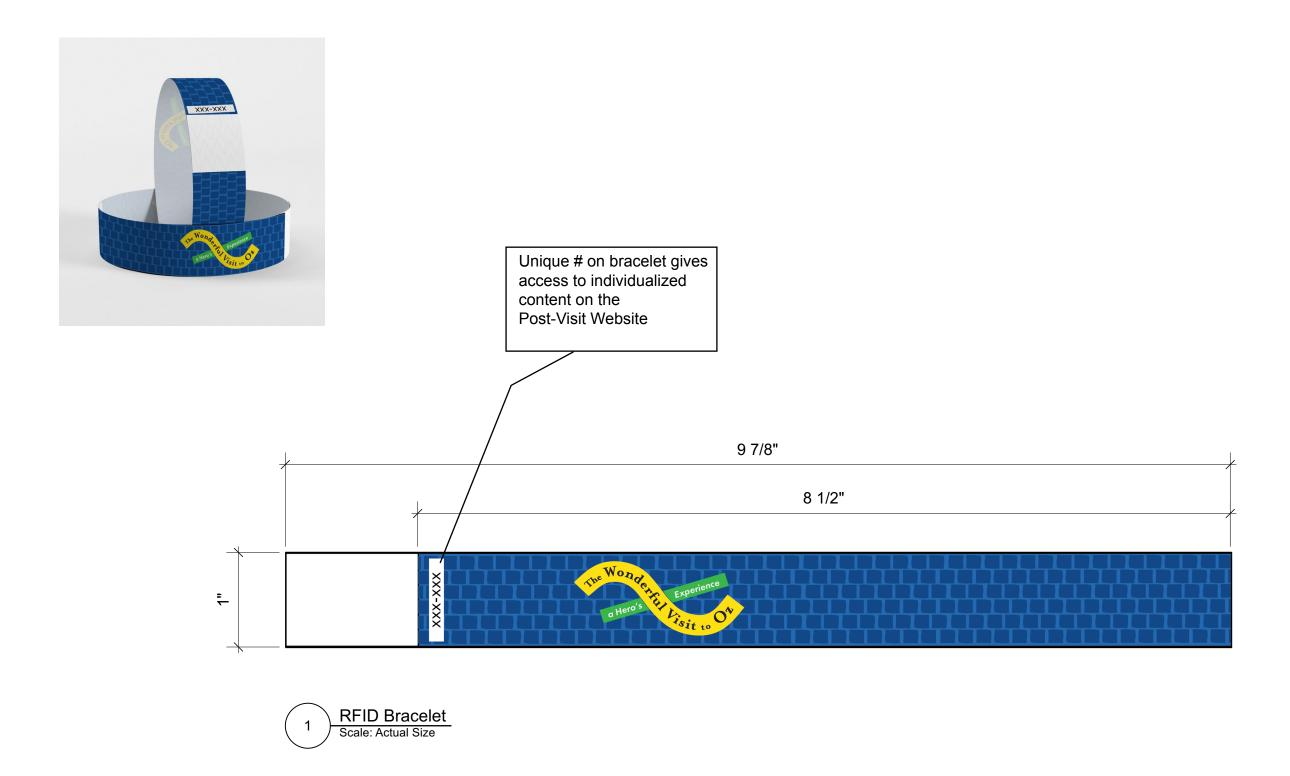
12A.03.GR01

Scale

12/06/23 As Noted

Drawing #

RFID Bracelet





Ivar Theorin

Thesis Capstone 2023
Fashion Institute of Technology
Exhibition and Experience Design

Project Name

The Wonderful Visit to Oz

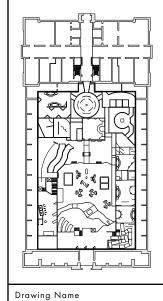




Disclaimer

These drawings are for Design Intent purposes only. Contractors are responsible for construction documentation and must verify dimensions in the field. All construction drawings must be approved by designer prior to beginning fabrication.

Key Plan



RFID Bracelet

Graphic Type

NA

Graphic #


NA


Scale As Noted

Drawing #

12/06/23

Activities Markers





Activities Markers – Applications
Scale: 1:20



1/4"

Front View – GR Type E2
Scale: Actual Size

1 Side View – GR Type E2
Scale: Actual Size

Front View – GR Type E2

Scale: Actual Size

Side View – GR Type E2
Scale: Actual Size



Ivar Theorin

Thesis Capstone 2023
Fashion Institute of Technology
Exhibition and Experience Design

Project Name

The Wonderful Visit to Oz

Client



Venue

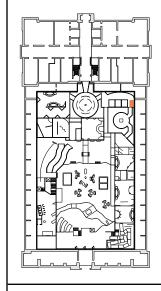




Disclaimer

These drawings are for Design Intent purposes only. Contractors are responsible for construction documentation and must verify dimensions in the field. All construction drawings must be approved by designer prior to beginning fabrication.

Key Plan



Drawing Name

Activities Marker

Graphic Type **E2**

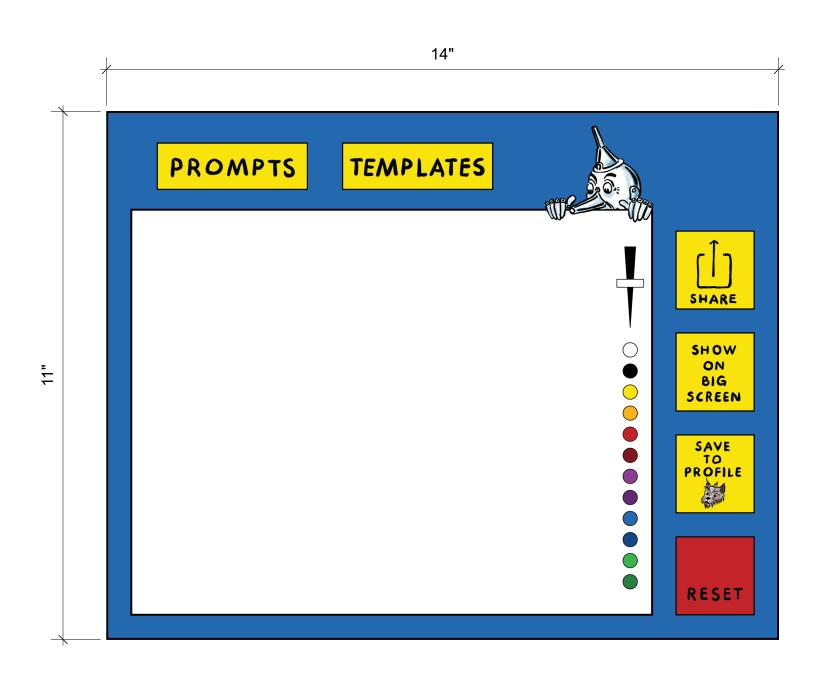
Graphic #

NA

Scale Date 12/06/23

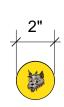
Drawing #

Leave Your Comments Stations, User Interface

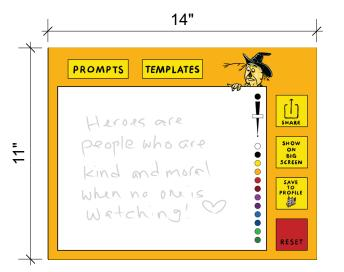


1 Intercative Interface – Tin Woodman
Scale: Half Actual Size

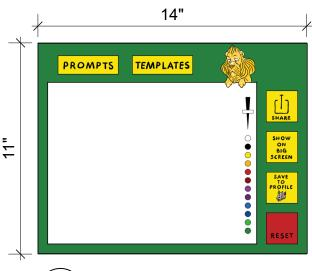




2 Intercative Interface – Start Page
Scale: 1:5



3 Intercative Interface – Scarecrow Scale: 1:5



4 Intercative Interface – Lion Scale: 1:5



Ivar Theorin

Thesis Capstone 2023

Fashion Institute of Technology Exhibition and Experience Design

Project Name

The Wonderful Visit to Oz

lient



Venue

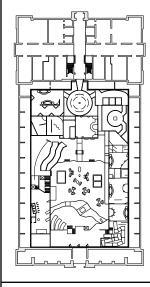




Disclaimer

These drawings are for Design Intent purposes only. Contractors are responsible for construction documentation and must verify dimensions in the field. All construction drawings must be approved by designer prior to beginning fabrication.

Key Plan



Drawing Name

L. Com. User Interface

Graphic Type

INA

Graphic #

Scale **As Noted**

Drawing #


12/06/23

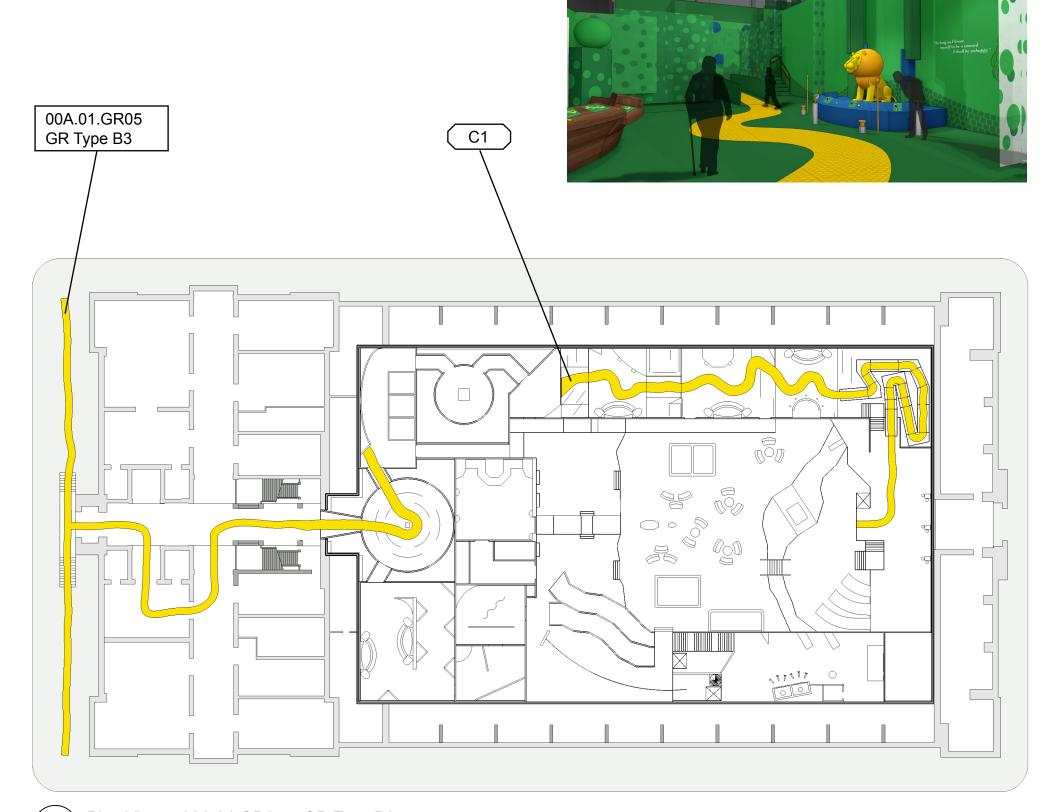
EX.4.22

Wayfinding, The Yellow Brick Road











Ivar Theorin

Thesis Capstone 2023
Fashion Institute of Technology
Exhibition and Experience Design

Project Name

The Wonderful Visit to Oz



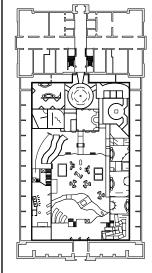




Disclaimer

These drawings are for Design Intent purposes only. Contractors are responsible for construction documentation and must verify dimensions in the field. All construction drawings must be approved by designer prior to beginning fabrication.

Key Plan



Drawing Name

Wayfinding, YBR

Graphic Type

00A.01.GR05

Scale As Noted

12/06/23

Drawing #

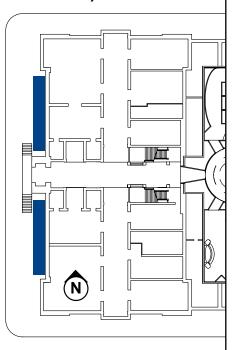
EX.4.23

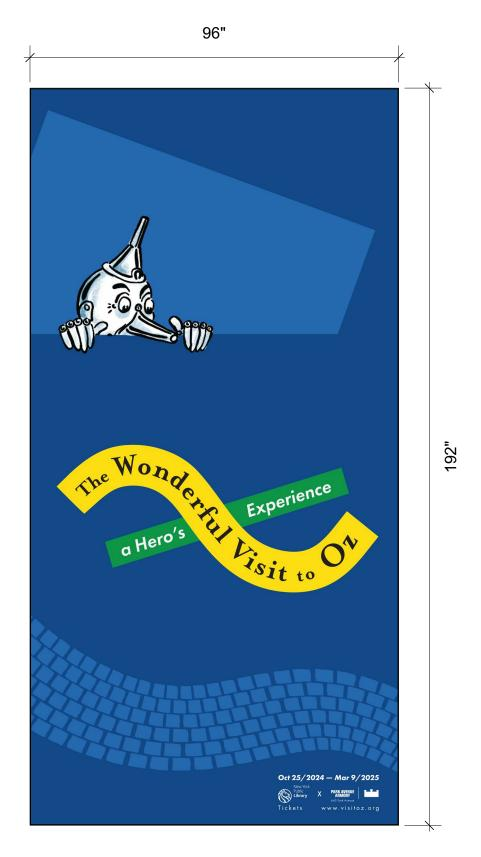
<u>Plan View – 00A.01.GR05 – GR Type B3</u> Scale: 1:500

Exterior Banners



Detail Key Plan





1 Exterior Banner – 00A.01.GR.01 – GR Type D1
Scale: 1:25



Ivar Theorin

Thesis Capstone 2023
Fashion Institute of Technology
Exhibition and Experience Design

Project Name

The Wonderful Visit to Oz

Client



Venue

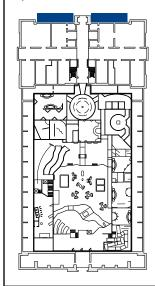




Disclaimer

These drawings are for Design Intent purposes only. Contractors are responsible for construction documentation and must verify dimensions in the field. All construction drawings must be approved by designer prior to beginning fabrication.

Key Plan



Drawing Name

Exterior Banner

Graphic Type

DI

Graphic #

00A.01.GR01

Scale
As Noted

12/06/23

Drawing #

EX.4.24

Promotion





Subway Poster





Ivar Theorin

Thesis Capstone 2023
Fashion Institute of Technology
Exhibition and Experience Design

Project Name

The Wonderful Visit to Oz



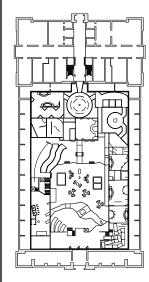




Disclaimer

These drawings are for Design Intent purposes only. Contractors are responsible for construction documentation and must verify dimensions in the field. All construction drawings must be approved by designer prior to beginning fabrication.

Key Plan



Drawing Name

Promotion

Graphic Type

NA

Graphic #

NA

Scale As Noted

12/06/23

Drawing #

EX.4.25



Floorplan

Not to scale

Section 1

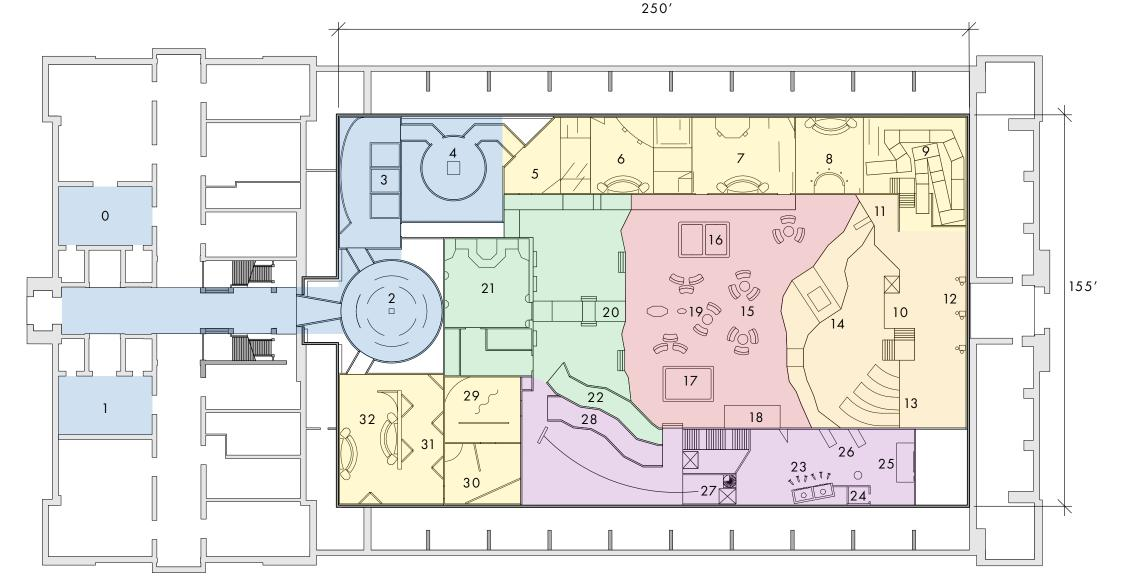
- 0. Gift Shop
- 1. Tickets & Check In
- 2. Intro Book Rotunda
- 3. Call to Adventure
- 4. Cyclone Theater

Section 2

- 5. The Good Witch of the North
- 6. The Scarecrow
- 7. The Tin Woodman
- 8. The Cowardly Lion
- 9. Deep Woods

Section 3

- 10. Overlook
- 11. Stork Rescue
- 12. Face Painting
- 13. Kalidah Slides
- 14. River Crossing



Section 4

- 15. Poppy Field Rest Area
- 16. Trampolines
- 17. Foam Pit
- 18. Climbing Wall
- 19. Field Mouse Diorama

Section 5

- 20. Emerald City Approach
- 21. The Oz Throne Room
- 22. The Scary forest

Section 6

- 23. Wicked Witch Water Canon
- 24. Lion Cage
- 25. Tin Woodman Rescue
- 26. Scarecrow Stuffing
- 27. Flying Monkey Zip-Line
- 28. The Friendly Forest

Section 7

- 29. Oz Reveal
- 30. All is Lost
- 31. Legacy Gallery
- 32. No Place Like Home



Ivar Theorin

Thesis Capstone 2023

Fashion Institute of Technology Exhibition and Experience Design

Project Name

The Wonderful Visit to Oz

lient



Venue

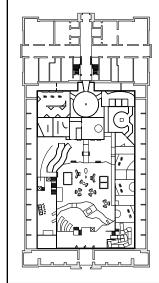




Disclaimer

These drawings are for Design Intent purposes only. Contractors are responsible for construction documentation and must verify dimensions in the field. All construction drawings must be approved by designer prior to beginning fabrication.

Key Plan



Drawing Name

Floorplan

Graphic Type **NA**

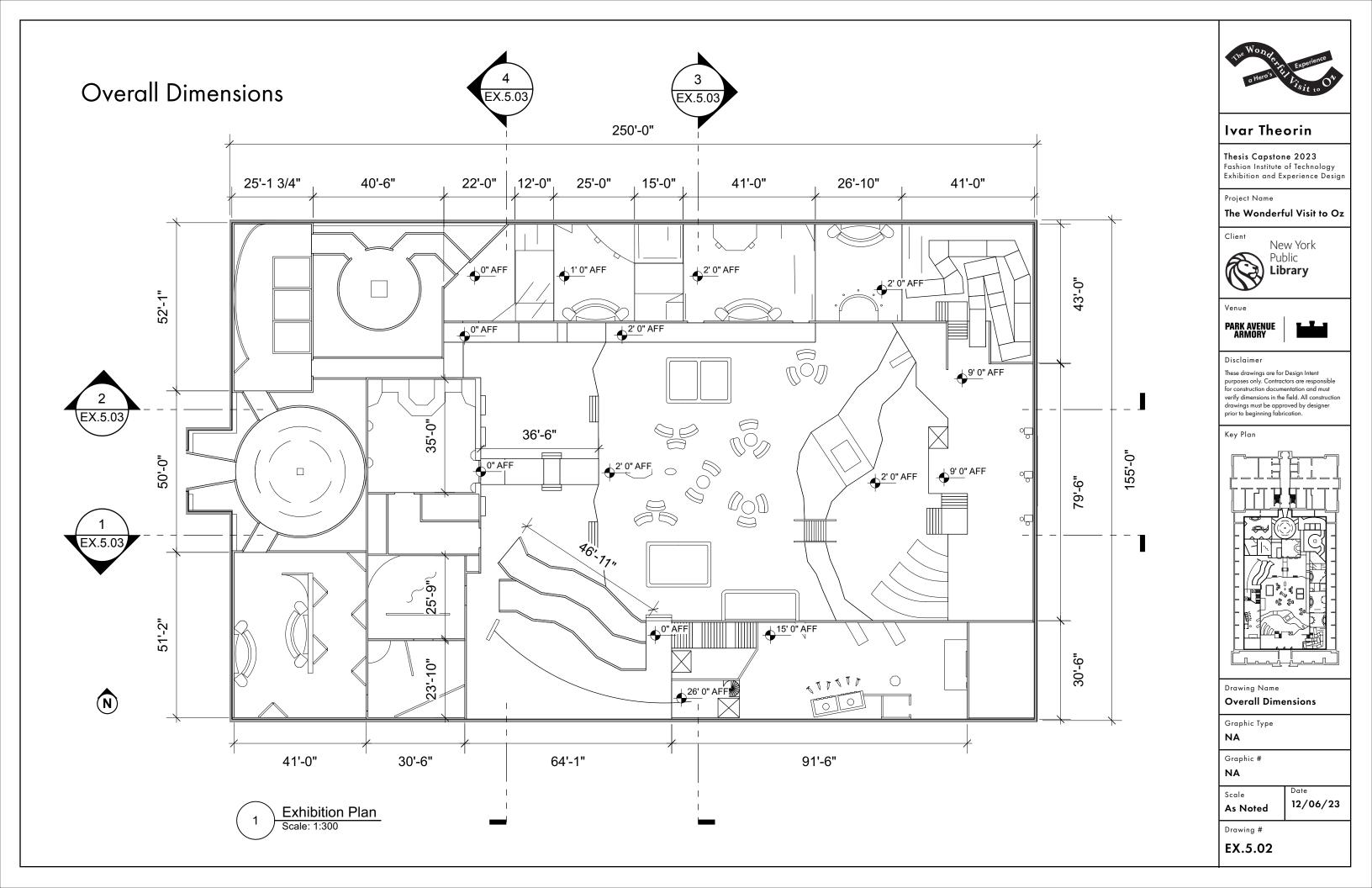
Graphic #

NA

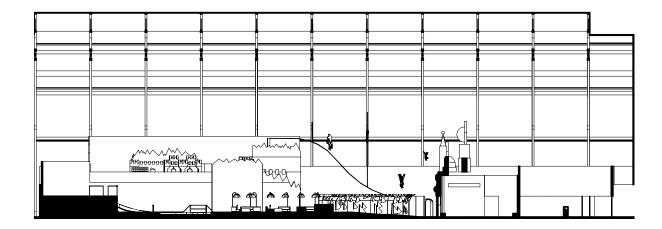
Scale NTS

12/06/23

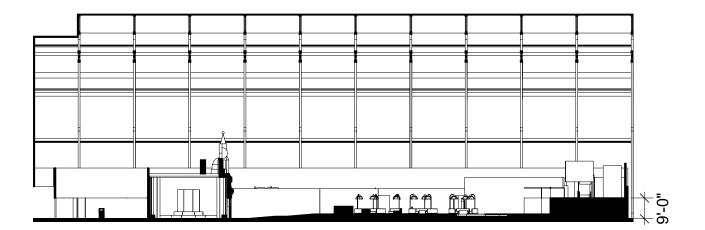
Drawing #



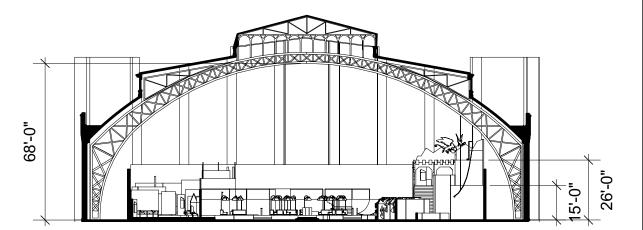
Overall Sections



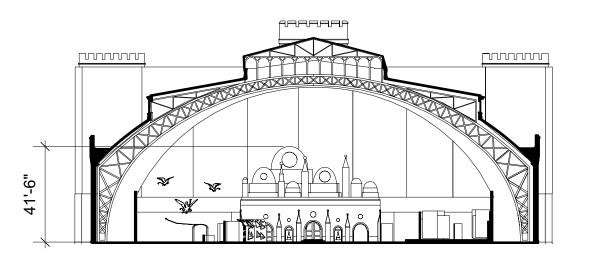
South Section
Scale: 1:500



North Section



East Section
Scale: 1:500



West Section
Scale: 1:500



Ivar Theorin

Thesis Capstone 2023 Fashion Institute of Technology Exhibition and Experience Design

Project Name

The Wonderful Visit to Oz



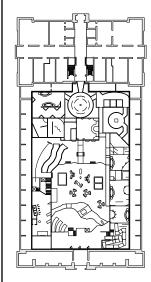




Disclaimer

These drawings are for Design Intent purposes only. Contractors are responsible for construction documentation and must verify dimensions in the field. All construction drawings must be approved by designer prior to beginning fabrication.

Key Plan



Drawing Name **Overall Sections**

Graphic Type

NA Graphic #

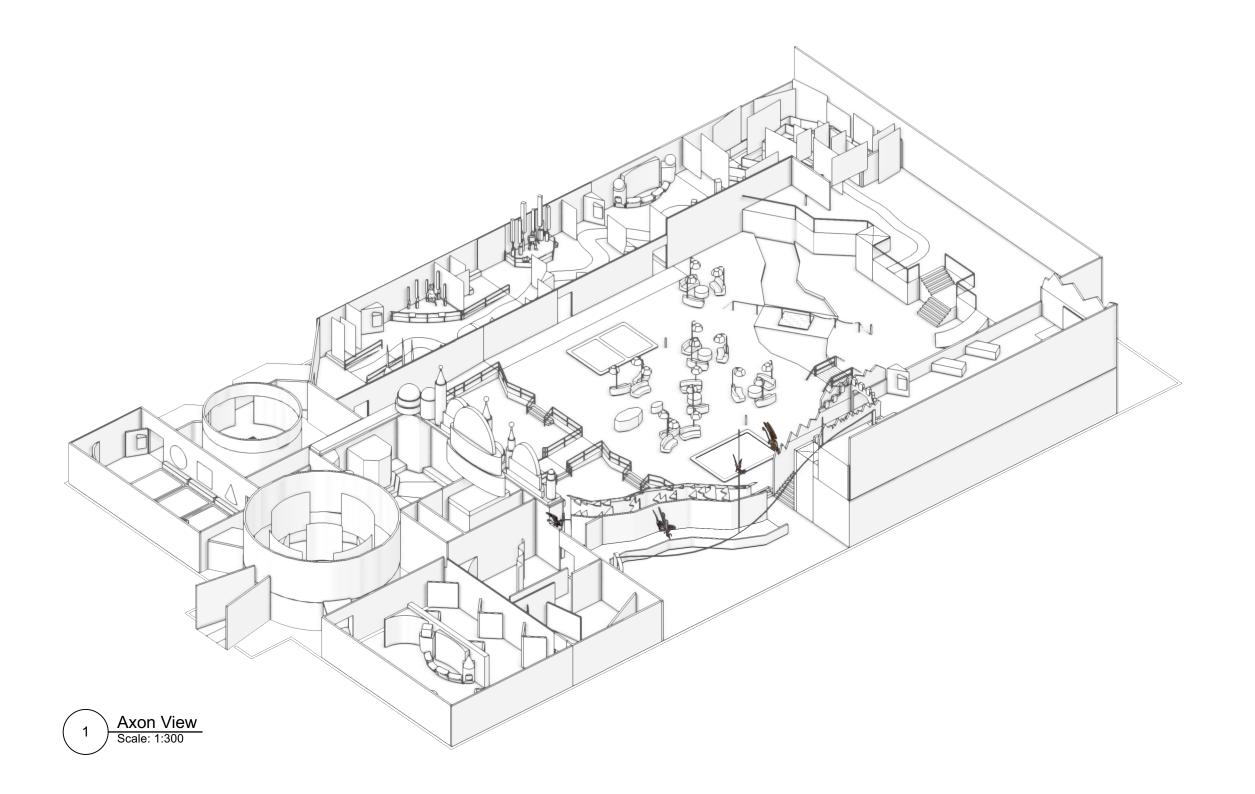
NA

Scale As Noted

Drawing #

12/06/23

Axon View





Ivar Theorin

Thesis Capstone 2023
Fashion Institute of Technology
Exhibition and Experience Design

Project Name

The Wonderful Visit to Oz








Disclaimer

These drawings are for Design Intent purposes only. Contractors are responsible for construction documentation and must verify dimensions in the field. All construction drawings must be approved by designer prior to beginning fabrication.

Key Plan



Drawing Name

Axon View

Graphic Type

NA

Graphic #

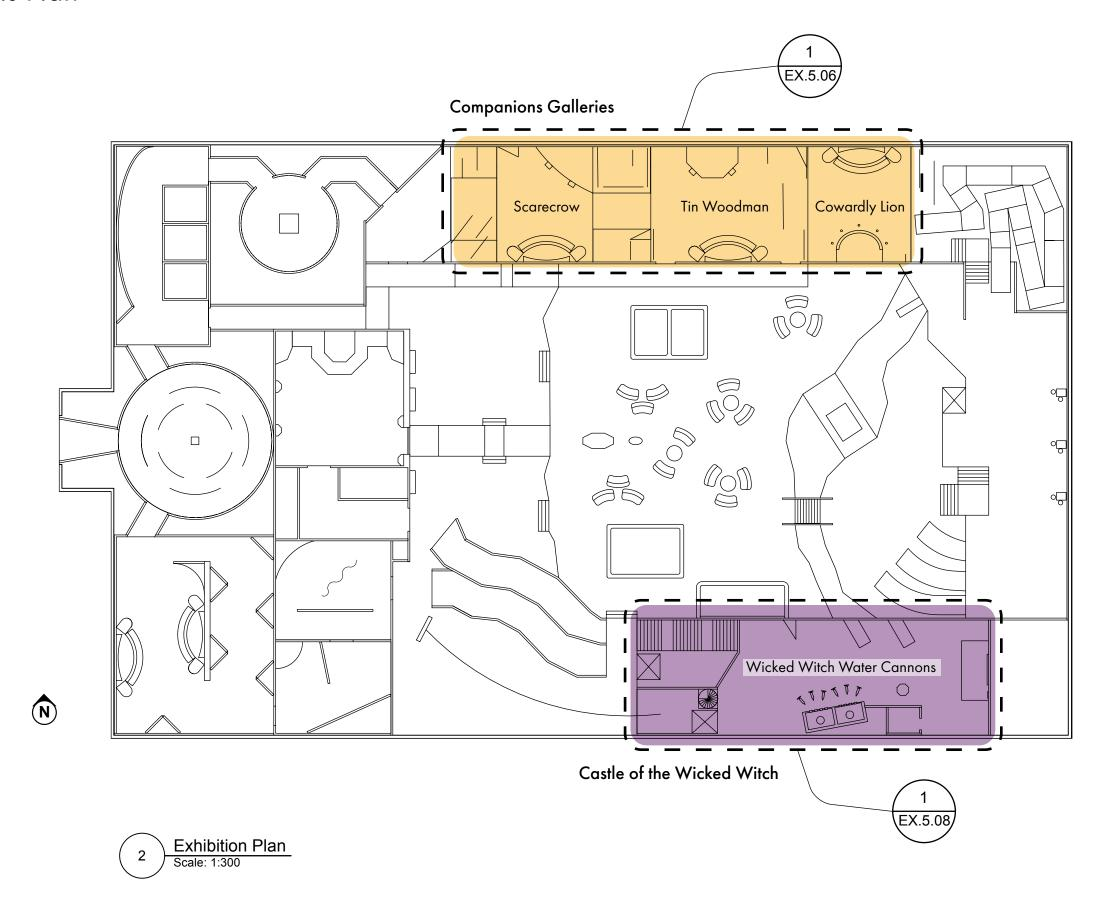
NA

Scale As Noted

12/06/23

Drawing #

Details Plan





Ivar Theorin

Thesis Capstone 2023
Fashion Institute of Technology
Exhibition and Experience Design

Project Name

The Wonderful Visit to Oz



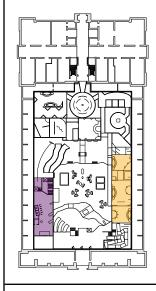




Disclaimer

These drawings are for Design Intent purposes only. Contractors are responsible for construction documentation and must verify dimensions in the field. All construction drawings must be approved by designer prior to beginning fabrication.

Key Plan



Drawing Name

Details Plan

Graphic Type

NA

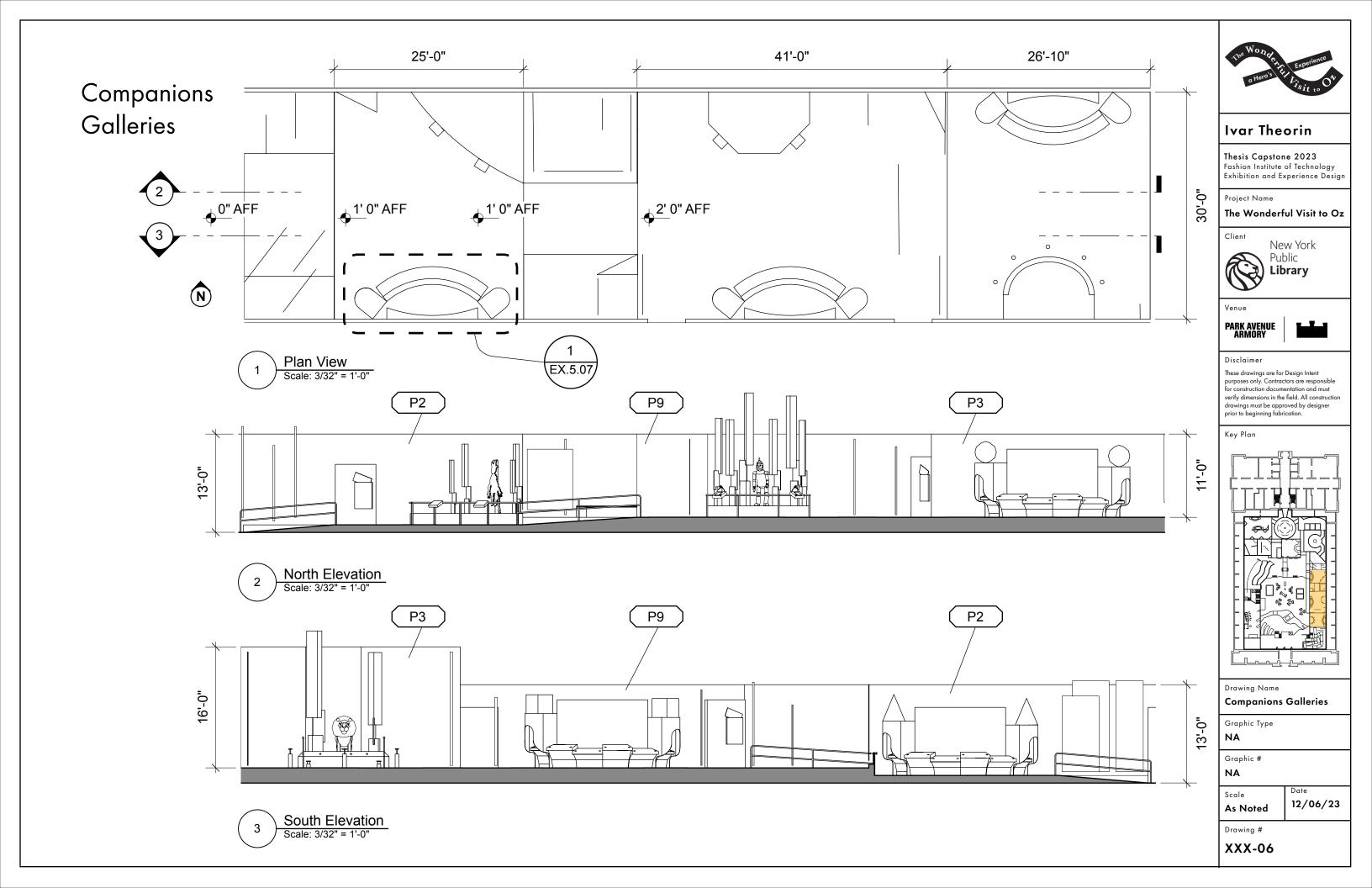
Graphic #

NA

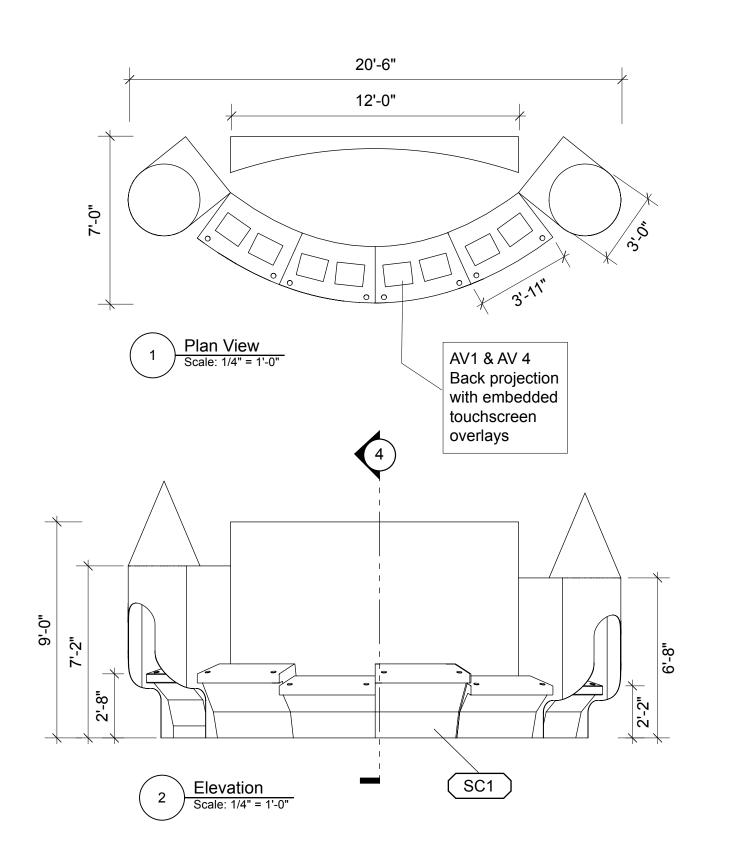
Scale As Noted

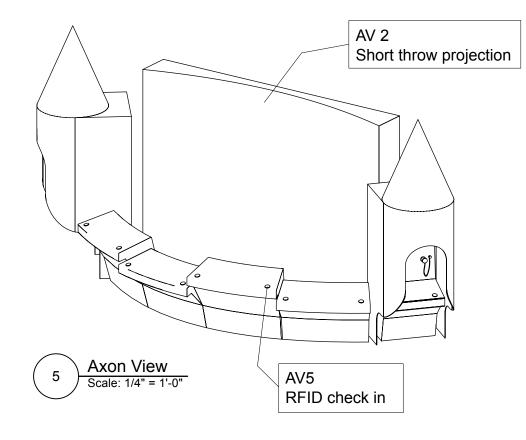
12/06/23

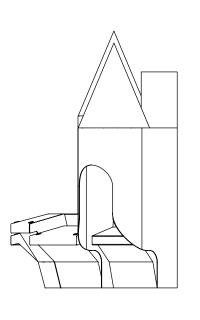
Drawing #

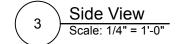


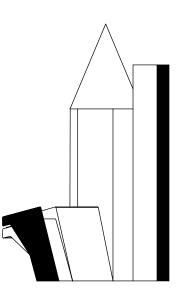
Leave Your Comments Station, Typical











Section View
Scale: 1/4" = 1'-0"



Ivar Theorin

Thesis Capstone 2023

Fashion Institute of Technology Exhibition and Experience Design

Project Name

The Wonderful Visit to Oz

Client



Venue

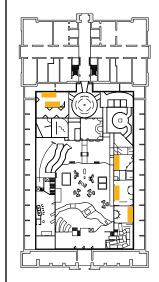




Disclaimer

These drawings are for Design Intent purposes only. Contractors are responsible for construction documentation and must verify dimensions in the field. All construction drawings must be approved by designer prior to beginning fabrication.

Key Plan



Drawing Name

L. Y. Comments St. Typ

Graphic Type

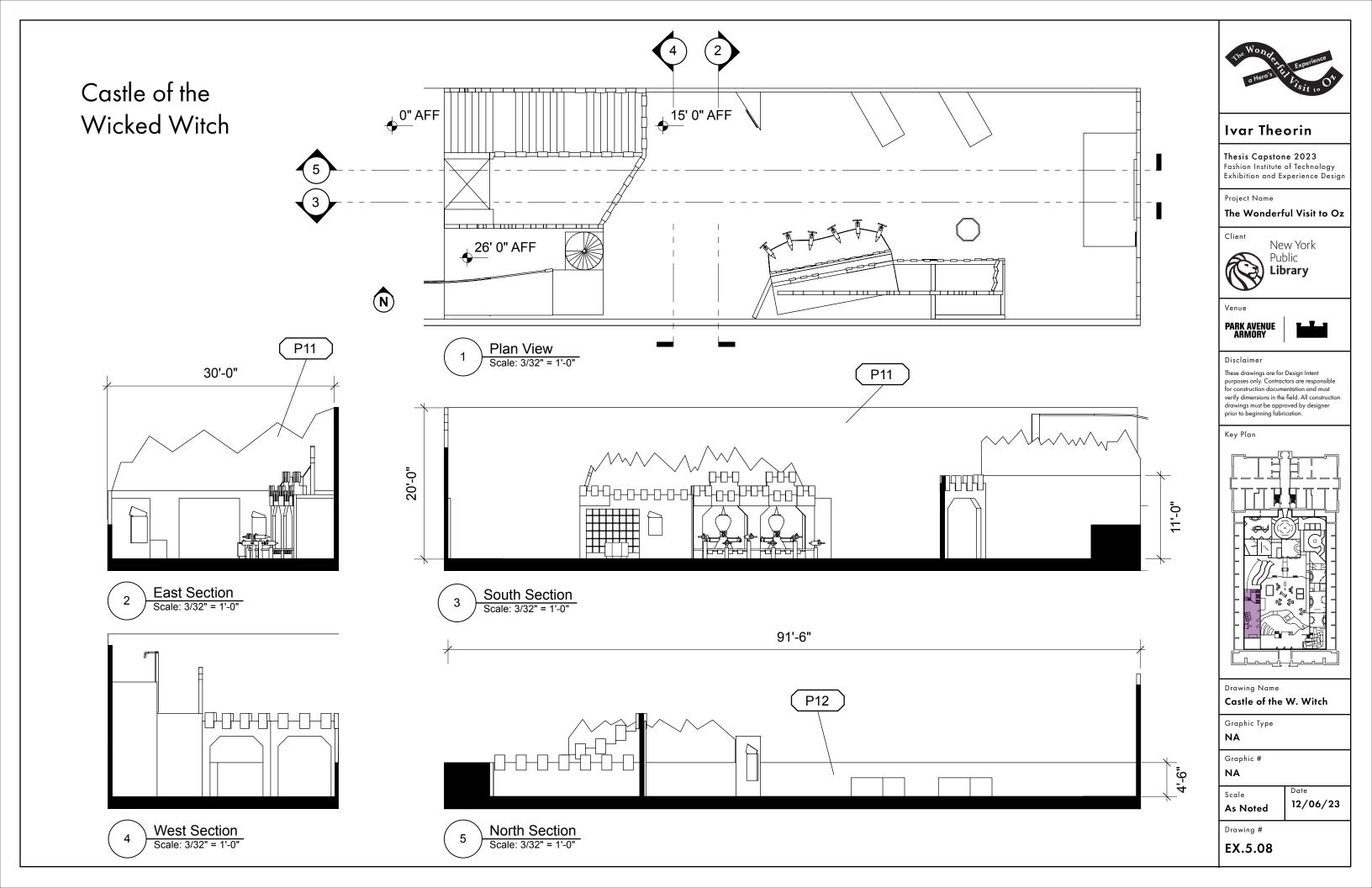
NA

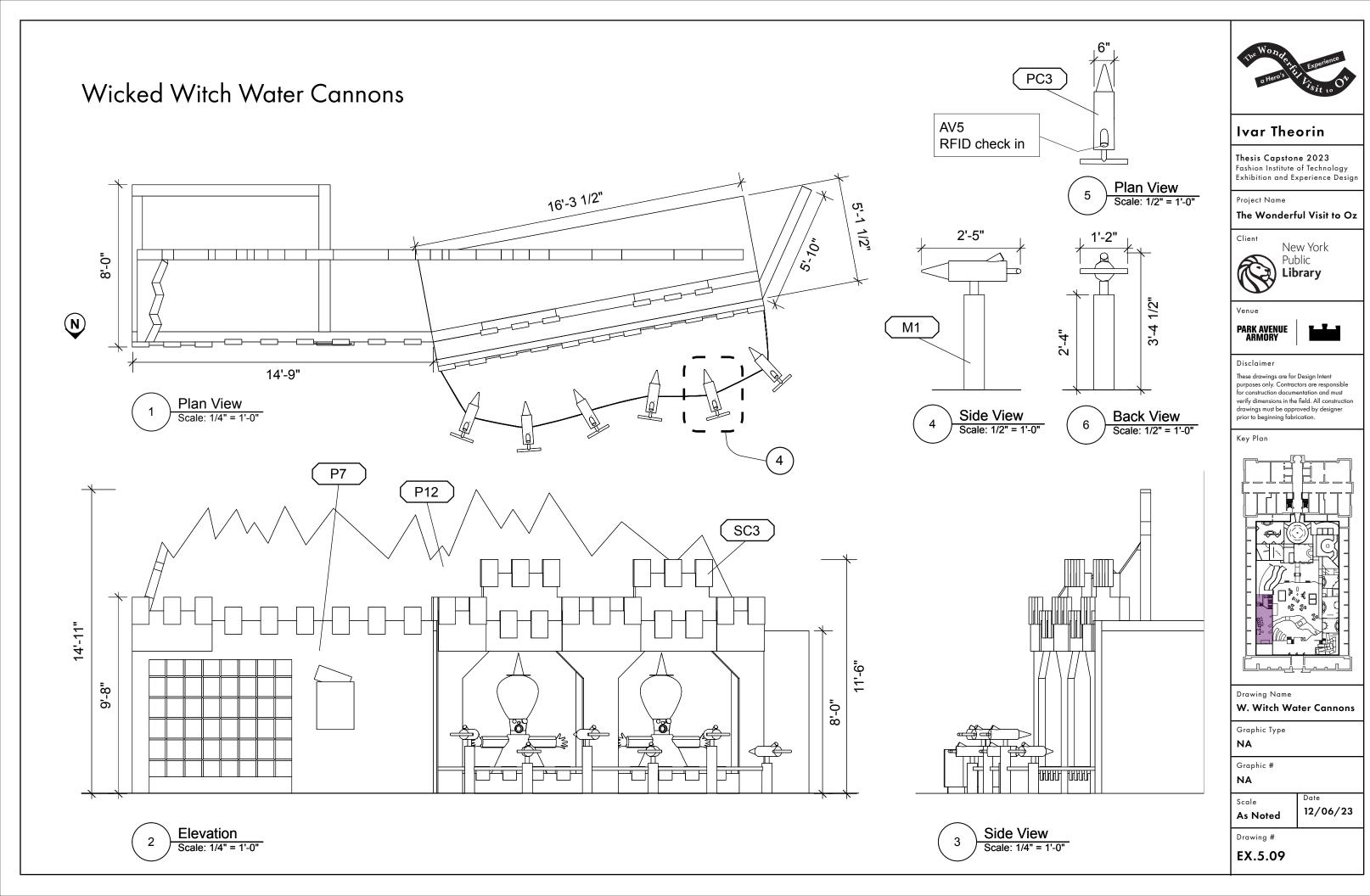
Graphic #

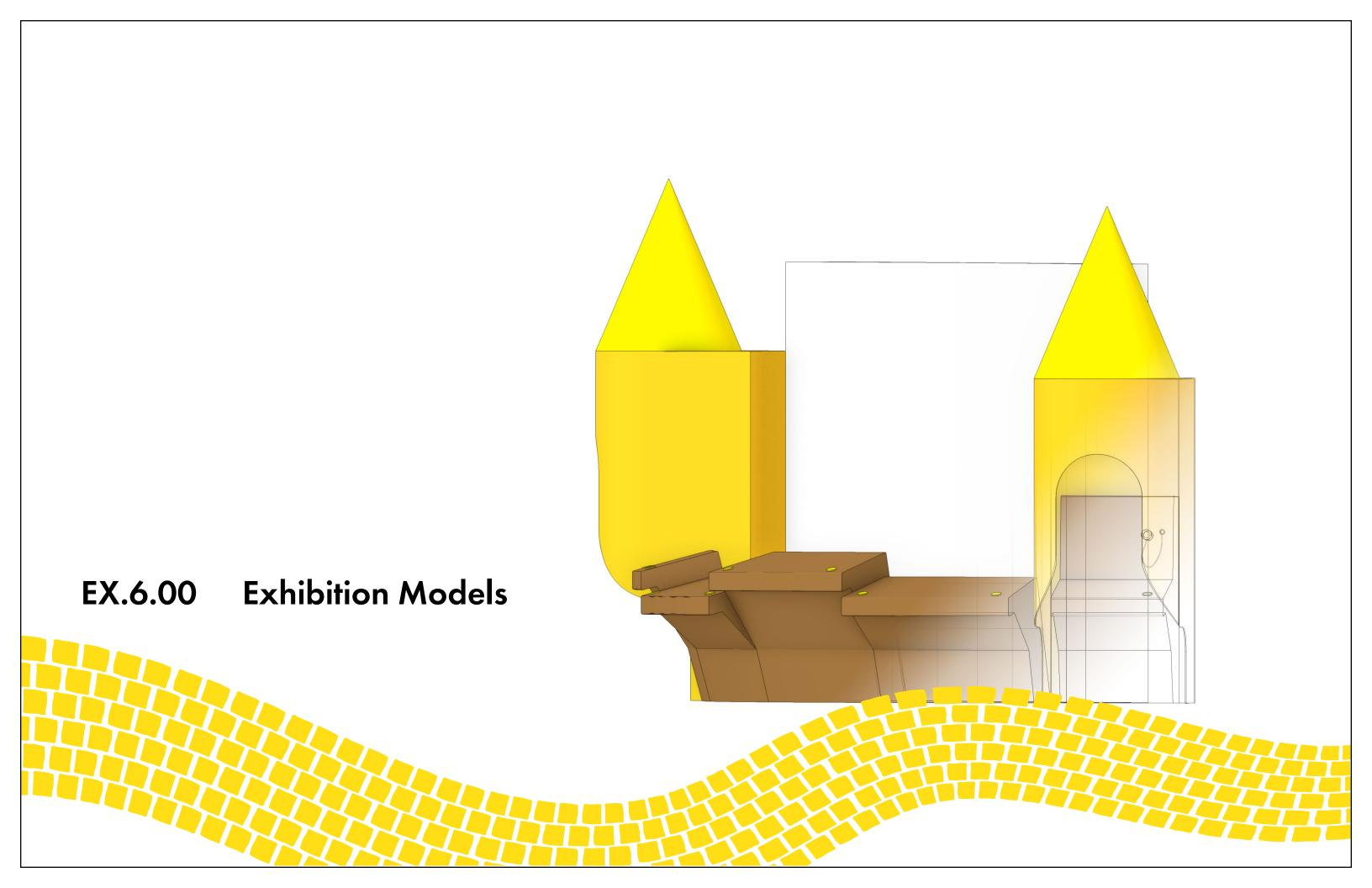
NA

Scale Date 12/06/23

Drawing #







Armory Model

Scale: 1/8" = 1'



Armory model overview



Flying Monkey Zip-Line



Overlook vista



The Poppy Field



Tin Woodman interactive



Ivar Theorin

Thesis Capstone 2023
Fashion Institute of Technology
Exhibition and Experience Design

Project Name

The Wonderful Visit to Oz

lient



Venu

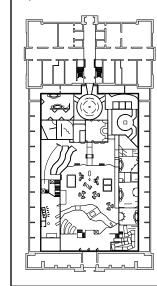




Disclaimer

These drawings are for Design Intent purposes only. Contractors are responsible for construction documentation and must verify dimensions in the field. All construction drawings must be approved by designer prior to beginning fabrication.

Key Plan



Drawing Name

Armory Model

Graphic Type

NA

Graphic #

NA


Scale Date 12/06/23

Drawing #

EX.6.01

Graphics Model

Scale: 3/8" = 1'




Graphic development model, Scary Forest



Scary Forest detail



Reverse view of the Friendly Forest



Scary Forest entrance



Ivar Theorin

Thesis Capstone 2023
Fashion Institute of Technology
Exhibition and Experience Design

Project Name

The Wonderful Visit to Oz

Client



Venue

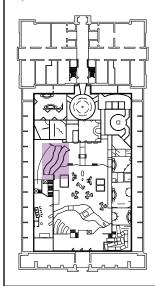




Disclaimer

These drawings are for Design Intent purposes only. Contractors are responsible for construction documentation and must verify dimensions in the field. All construction drawings must be approved by designer prior to beginning fabrication.

Key Plan



Drawing Name

Graphics Model

Graphic Type

Graphic #

Scale
As Noted


ted 12/06/23

Drawing #

EX.6.02

Cyclone Theater Model

Scale: 3/4" = 1'




Back projection set up



Tranquil initial mood



Animation still image



House lifted out at the cyclone climax



Ivar Theorin

Thesis Capstone 2023
Fashion Institute of Technology
Exhibition and Experience Design

Project Name

The Wonderful Visit to Oz

Client



Venue

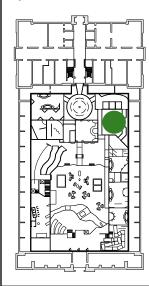




Disclaimer

These drawings are for Design Intent purposes only. Contractors are responsible for construction documentation and must verify dimensions in the field. All construction drawings must be approved by designer prior to beginning fabrication.

Key Plan



Drawing Name

Cyclone Theater Model

Graphic Type

INA

Graphic #

NA

Scale
As Noted

12/06/23

Drawing #

EX.6.03