FIT Library

Digital Syllabus Setup in Blackboard

Locate and edit your FIT digital Syllabus in Blackboard

Please note that this product is to be used to create a course syllabus, not a course study.

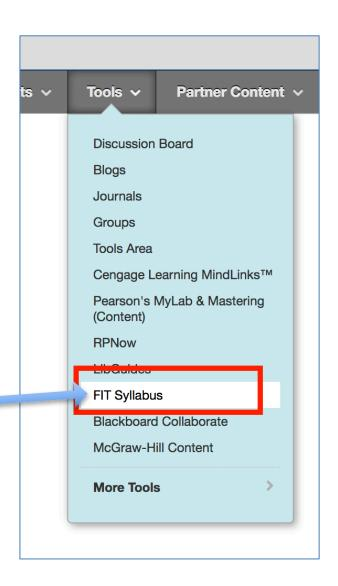
Setup Your Digital Syllabus

- 1. Syllabi are easily located in Blackboard.
- 2. Basic knowledge of Blackboard is helpful.
- 3. The majority of the syllabus can be edited.
- 4. Notice that, some areas been filled out. Content such as the Header, Course Description, and Institutional Policies cannot be changed. If you see an error in these areas contact your department and check the original course of study.

The following pages guide you through the process setup process.

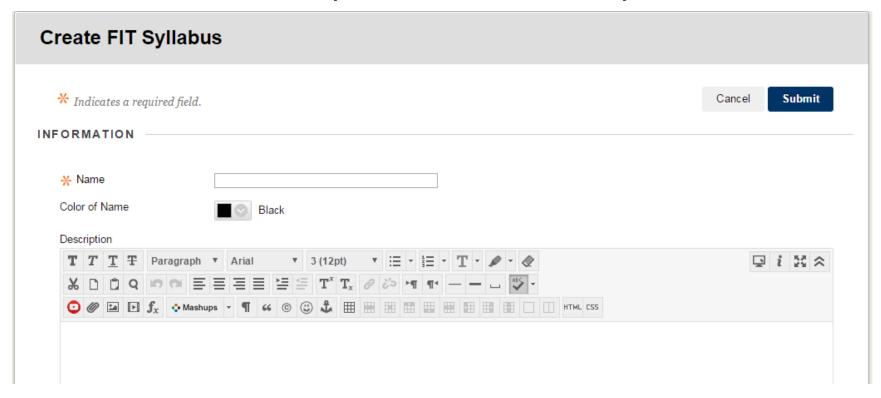
Go to Your Blackboard Course

- Select any course you plan to teach next semester.
- Open the course.
- Click on Content. There you will see the Tools menu.
- Open the Tools menu and Click on FIT Syllabus.

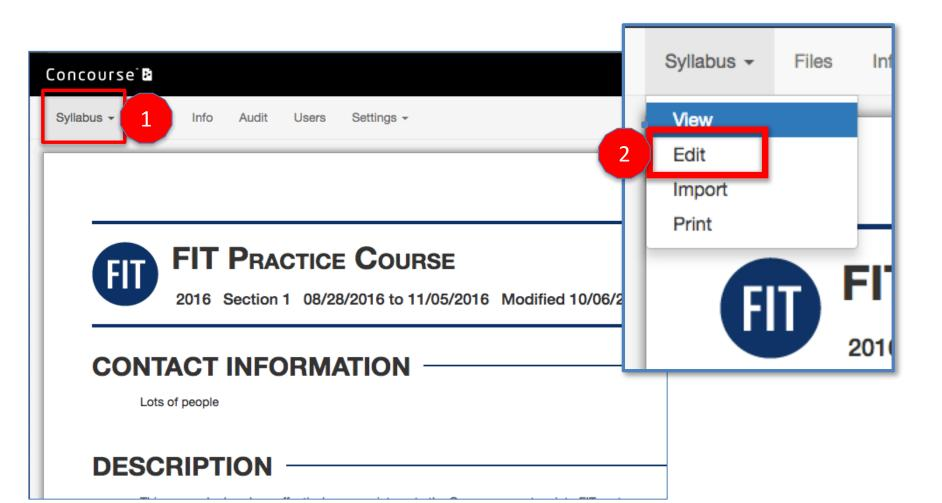


Create a Link to Your Syllabus

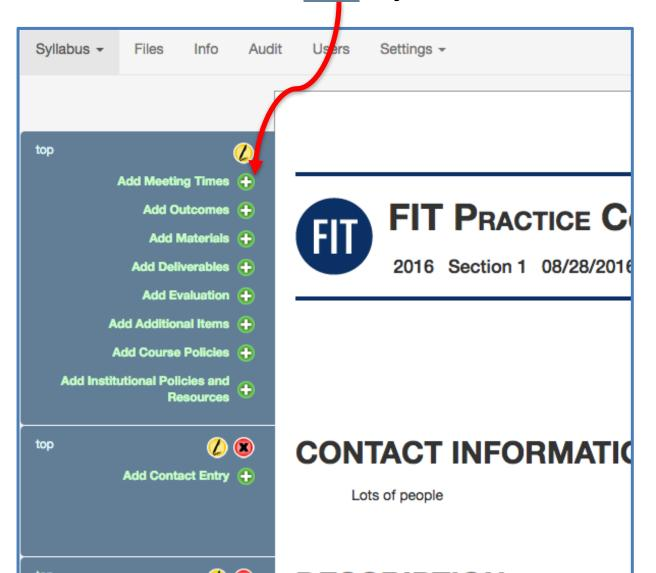
- Type in a title like: "Course Syllabus Fall 17" or similar.
 - Students will use this link to access the syllabus.
- Click Submit. Your syllabus is now ready to edit.



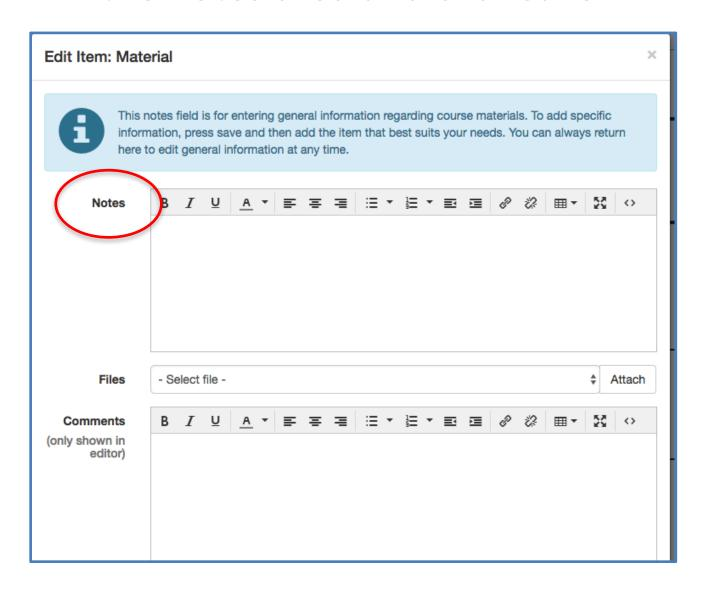
Click on the Syllabus Link You Just Created Your course syllabus will open and is ready to be edited. 1 Click on Syllabus, 2 Click Edit to begin.



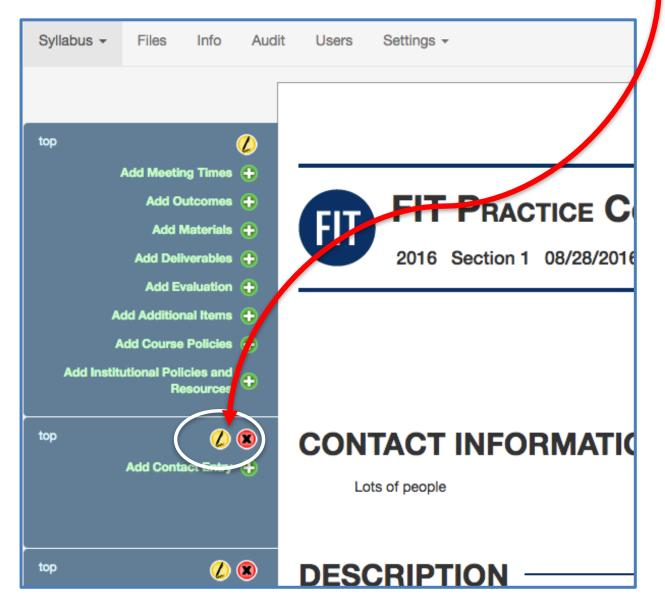
Edit Panel: Add Content by Clicking on the symbol



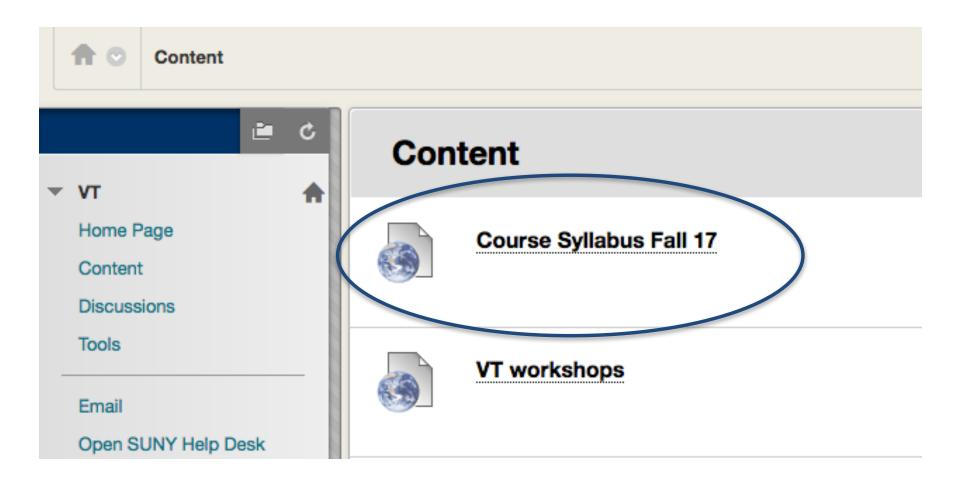
For each editable area, enter the content in the notes area and click save.



To edit click on the yellow edit button **(4)**



The Course Syllabus appears to students using Blackboard as a link.



INSTRUCTIONS FOR FACULTY TEACHING MULTIPLE SECTIONS OF THE SAME COURSE

Import allows you to copy the areas you customized into another section.

If you are teaching multiple sections of the same course

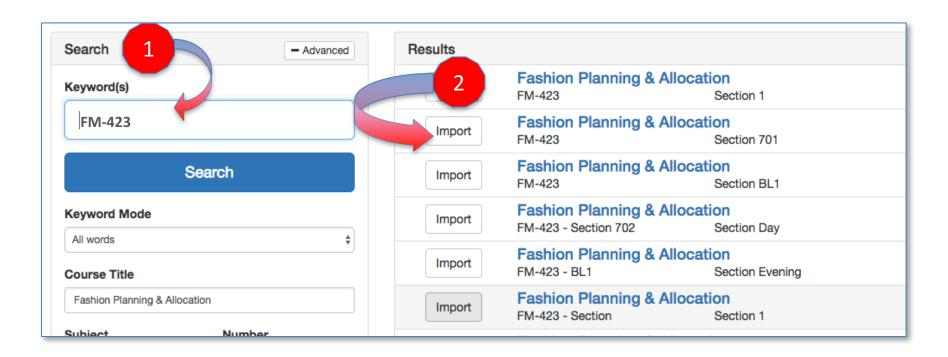
 Complete one syllabus and then import it into the other section(s)



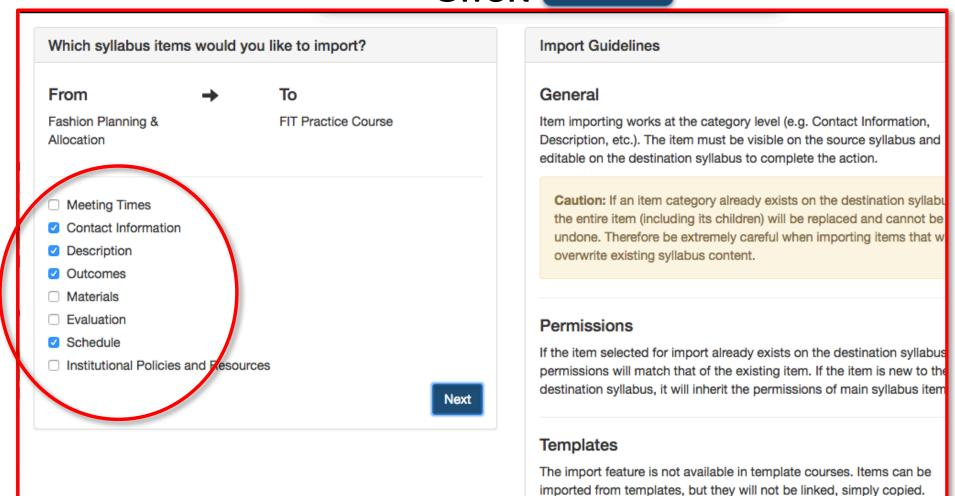
- Click on Import.
- Go to the next course section. (the same course). Create a syllabus link (as explained in this tutorial).
- Then Click on **Syllabus**.

Using the search tool. 1 locate the course you wish to copy content from.

Click Import to select it.



Select the Items You Want to Copy and Click NEXT



Open Your New Section Syllabus to Review and Edit as Needed

Svllabus -Audit Settings -FIT Prac Info Users FASHION INSTITUTE OF TECHNOLOGY FIT PRACTICE COURSE 2016 Section 1 08/28/2016 to 11/05/2016 Modified 05/05/2017 CONTACT INFORMATION Add your contact information DESCRIPTION This is the capstone course for students in the Buying & Planning specialization. Students assume the role of fashion merchandise store planner/allocator for a multi-unit retail organization. Using advanced MS Office Excel skills students enhance and hone their Excel skills. In Excel, they analyze their assigned business and forecast future needs. Students also come to understand that they will transfer many Excel-based functions as they learn to navigate and utilize JDA Allocation to distribute inventory. In addition, students work in cross-functional teams to develop planning & allocation strategies to minimize inventory and maximize sales and profit. Focus is on post-season analysis along with pre-season planning and in-season reflection in the context of inventory, sales, turnover, etc. Students will develop an Excel buying/planning portfolio throughout the semester to showcase their Excel skills and provide them with tangible evidence to exemplify their knowledge and understanding of buying/planning for internship opportunities and job placement.

Key Points

- During the first few weeks of the semester course syllabi are updated daily.
- If you were assigned a course that was cancelled, the course syllabus remains (without the roster).
- As each new semester approaches course syllabi will be be available in your new Blackboard course shells.

How to get Help

 This digital syllabus tool is new product that is fairly simple to use. If you need assistance, contact: Jeffrey Riman 212-217-4063 jeffrey riman@fitnyc.edu

 For content related questions in an non-editable area email syllabus help@fitnyc.edu